Room 723 & 725, 7/F, Block B, Profit Industrial Building,

: (852)-24508238 1-15 Kwai Fung Crescent, Kwai Fong, Fax

: (852)-24508032 Hong Kong.. Email : mcl@fugro.com.hk



MONTHLY EM&A REPORT

December 2016

Client Civil Engineering and Development

Department, HKSAR

Contract No. KLN/2015/07

Contract Name: Environmental Monitoring Works for

Contract KL/2014/03 - Kai Tak Development - Stage 3 Infrastructure Works for Developments at the Southern Part of the Former Runway

0405/15/ED/0670 Report No.

EP-337/2009 New Distributor Roads Serving the Planned Kai Tak

Development Area

EP-339/2009/A Decommissioning of the Remaining Parts (Ex-GFS

Building, Radar Station and Hong Kong Aviation Club)

of the former Kai Tak Airport

EP-451/2013 Trunk Road T2

Prepared by Alfred Y. S. Lam

Reviewed by Cyrus C. Y. Lai

Certified by Colin K. L. Yung

Environmental Team Leader

MateriaLab Consultants Limited



Ref.: CEDKTDS3EM00 0 0155L.17

12 January 2017

By Post and Email

Hyder-Meinhardt Joint Venture 20/F., AXA Tower, Landmark East, 100 How Ming Street, Kwun Tong, Kowloon, Hong Kong

Attention: Mr. Wong W K, Chris

Dear Mr. Wong,

Re: Contract No. KL/2014/03 - Kai Tak Development - Stage 3 Infrastructure Works for Developments at the Southern Part of the Former Runway Monthly EM&A Report for December 2016

Reference is made to the Environmental Team's submission of the Monthly EM&A Report for December 2016 (Report No. 0405/15/ED/0670A) we received by e-mail on 11 January 2017.

Please be informed that we have no adverse comment on the captioned report. We hereby verify the captioned submission according to Condition 3.3 of EP-337/2009, Condition 3.3 of EP-339/2009/A and Condition 3.4 of EP-451/2013.

Thank you for your attention. Please do not hesitate to contact us should you have any queries.

Yours sincerely, For and on behalf of Ramboll Environ Hong Kong Limited

F. C. Tsang

Independent Environmental Checker

C.C. CEDD Attn.: Ms. Amy Chu

Fax: 2369 4980

MateriaLab Attn.: Mr. Colin K. L. Yung

Graffan Heorg

Fax: 2450 8032

CRBC Attn.: Mr. Arnold Chan

Fax: 2283 1689

Q:\Projects\CEDKTDS3EM00\02_Proj_Mgt\02_Corr\CEDKTDS3EM00_0_0155L.17.docx

Room 723 & 725, 7/F, Block B, Profit Industrial Building, 1-15 Kwai Fung Crescent, Kwai Fong, Hong Kong..

: (852)-24508238 : (852)-24508032 Tel Fax Email: mcl@fugro.com.hk



TABLE OF CONTENTS

EXE (CUTIVE SUMMARY	- 1
1.	INTRODUCTION	1
2.	AIR QUALITY	5
3.	NOISE	10
4.	LANDSCAPE AND VISUAL	14
5.	WASTE MANAGEMENT	15
6.	SITE INSPECTION	16
7.	ENVIRONMENTAL COMPLAINT AND NON-COMPLIANCE	17
8.	IMPLEMENTATION STATUS OF ENVIRONMENTAL MITIGATION MEASURES	18
9.	FUTURE KEY ISSUES	19
10	CONCLUSIONS	20

FIGURES

Figure 1 Project General Layout

Figure 2 Air and Noise Monitoring Locations

LIST OF APPENDICES

Appendix A Appendix B	Construction Programme Project Organization Chart
Appendix C	Action and Limit Levels for Air Quality and Noise
Appendix D	Calibration Certificates of Monitoring Equipment
Appendix E	Environmental Monitoring Schedules
Appendix F	Air Quality Monitoring Data
Appendix G	Noise Monitoring Data
Appendix H	Event Action Plans
Appendix I	Waste Flow Table
Appendix J	Environmental Mitigation Implementation Schedule (EMIS)
Appendix K	Weather and Meteorological Conditions during Reporting Month
Appendix L	Cumulative statistics on Environmental Complaints, Notifications of Summons and Successful Prosecutions
Appendix M	Summary of Site Audit in the Reporting Month
Appendix N	Outstanding Issues and Deficiencies

Room 723 & 725, 7/F, Block B, Profit Industrial Building,

: (852)-24508238 : (852)-24508032 1-15 Kwai Fung Crescent, Kwai Fong, Hong Kong.. Email : mcl@fugro.com.hk



EXECUTIVE SUMMARY

- i. The Civil Engineering and Development Department HKSAR has appointed MateriaLab Consultants Limited (MCL) to undertake the Environmental Team services for the Project and implement the EM&A works.
- ii. This Monthly EM&A report presents the environmental monitoring and audit works for the period between 1 December 2016 and 31 December 2016. As informed by the Contractor, major activities in the reporting month were:
 - Temporary utility diversion;
 - Implementation of Temporary Traffic Arragement (TTA);
 - Construction of Socket H piles;
 - Excavation and Earth Lateral Support (ELS) construction for Supporting Underground Structure (SUS).
 - Construction of Subway B;
 - Construction of guide walls and D-walls; and
 - Construction of District Cooling System Works.

Breaches of the Action and Limit Levels

iii. No Action / Limit Level exceedance was recorded for 24-hr TSP and construction noise at KTD1a, KTD2a and KER1b in the reporting month.

Complaint, Notification of Summons and Successful Prosecution

iv. No environmental complaint and no notification of summons and successful prosecution were received in the reporting month.

Reporting Changes

v. There was no reporting change in the reporting month.

Future Key Issues

vi. The key issues to be considered in the coming reporting month include:

Potential environmental impacts arising from the above construction activities are mainly associated with construction dust, construction noise, water quality, waste management and landscape and visual impact.

Room 723 & 725, 7/F, Block B, Profit Industrial Building,

: (852)-24508238 : (852)-24508032 1-15 Kwai Fung Crescent, Kwai Fong, Fax Hong Kong.. Email : mcl@fugro.com.hk



1. INTRODUCTION

1.1 **Background**

- The Kai Tak Development is located in the south-eastern part of Kowloon Peninsula of the HKSAR, comprising the apron and runway areas of the former Kai Tak Airport and existing waterfront areas at To Kwa Wan, Ma Tau Kok, Kowloon Bay, Kwun Tong and Cha Kwo Ling.
- 1.1.2 Contract No. KL/2014/03 is the works package to construct an approximately 420m long supporting underground structure (SUS) underneath Shing Cheong Road and Cheung Yip Street. The EM&A programme under this Contract is governed by three EPs (EP-337/2009, EP-339/2009/A and EP-451/2013) and two EM&A Manuals (AEIAR-130/2009 and AEIAR-174/2013). The Works to be executed under this Contract and corresponding EPs include but not be limited to the following main items:

EP-451/2013 - Trunk Road T2

Construction of approximately 420m long supporting underground structure (SUS) (i) including diaphragm walls, barrettes, piled foundation, top and bottom slabs, end wall and adits underneath Shing Cheong Road and Cheung Yip Street;

EP-337/2009 - New Distributor Roads Serving the Planned Kai Tak Development

- Widening and re-alignment of Cheung Yip Street of approximately 330m long and associated footpaths:
- Demolition, reconstruction and widening of Shing Cheong Road of approximately 410m (iii) long and associated footpaths;
- Construction of drainage outfall and modification of existing seawall; (iv)
- Construction of ancillary works including surface drainage, sewerage, water, fire (v) fighting, street lighting, street furniture, road marking, road signage, utilities and services, irrigation and landscape works.

EP-339/2009/A - Decommissioning of the Remaining Parts (Ex-GFS Building, Radar Station and Hong Kong Aviation Club) of the former Kai Tak Airport

(vi) Demolition of RADAR Tower and guard house;

Other works not covered by any EP

- Construction of two subways between Phase II of New Acute Hospital (Site A) and Hong Kong Children's Hospital (Site C), and between Phase I of New Acute Hospital (Site B) and Site C;
- (viii) Construction of District Cooling System (DCS) along Cheung Yip Street and Shing Cheong Road
- The location and boundary of the site is shown in **Figure 1**.
- This Monthly EM&A report is required under EP-337/2009 Condition 3.3, EP-339/2009/A Condition 3.3 and EP-451/2013 Condition 3.4. It is to report the results and findings of the EM&A programme required in the EM&A Manuals.
- This is the tenth monthly EM&A Report which summaries the impact monitoring results and audit findings for the Project within the period between 1 December 2016 and 31 December 2016.

Room 723 & 725, 7/F, Block B, Profit Industrial Building,

: (852)-24508238 1-15 Kwai Fung Crescent, Kwai Fong, : (852)-24508032 Hong Kong.. Email : mcl@fugro.com.hk



1.2 **Project Organization**

- The project proponent was the Civil Engineering and Development Department, HKSAR 1.2.1 (CEDD), Hyder Meinhardt Joint Venture (HMJV) was commissioned by CEDD as the Engineer for the Project. Ramboll Environ Hong Kong Limited was commissioned as the Independent Environmental Checker (IEC). China Road and Bridge Corporation (Hong Kong) (CRBC) was appointed as the main contractor for the construction works under the contract KL/2014/03. MateriaLab Consultants Limited (MCL) was appointed as the Environmental Team (ET) by CEDD to implement the EM&A programme for the Project.
- 1.2.2 The organization structure is shown in Appendix B. The key personnel contact names and numbers for the Project are summarized in Table 1.1.

Table 1 1 Contact Information of Key Personnel

Table 1.1 Contact information of Key Personner					
Party	Position	Name	Telephone	Fax	
Project Proponent (CEDD)	Co-ordinator	Ms. Amy Chu	3106 3172	2369 4980	
Engineer's Representative (HMJV)	Chief Resident Engineer	Mr. W. K., Chris Wong	3742 3803	3742 3899	
IEC (Ramboll Environ Hong Kong Limited)	Independent Environmental Checker	Mr. F. C. Tsang	3465 2888	3465 2899	
Main Contractor (CRBC)	Site Agent	Mr. Chan See Wai, Arnold	9380 4110	2283 1689	
Main Contractor (CRBC)	Environmental Officer	Mr. Andy Choy	6278 2693	2283 1689	
ET (MCL)	Environmental Team Leader	Mr. Colin Yung	3565 4114	3565 4160	

1.3 **Construction Programme and Activities**

- 1.3.1 The construction of the Project commenced in February 2016 and is expected to complete in 2020. The construction programme is shown in Appendix A.
- 1.3.2 A summary of the major construction activities undertaken in the reporting month were:
 - Temporary utility diversion;
 - Implementation of Temporary Traffic Arragement (TTA);
 - Construction of Socket H piles;
 - Excavation and Earth Lateral Support (ELS) construction for Supporting Underground Structure (SUS).
 - Construction of Subway B:
 - Construction of guide walls and D-walls; and
 - Construction of District Cooling System Works.

Room 723 & 725, 7/F, Block B, Profit Industrial Building, 1-15 Kwai Fung Crescent, Kwai Fong,

: (852)-24508238 : (852)-24508032 Hong Kong. Email : mcl@fugro.com.hk



1.4 Inter-relationship with the environmental protection/ mitigation measures with the construction programme

- According to the construction activities in the construction programme mentioned in Section 1.4.1 1.3.2, the following environmental protection/ mitigation measures including Air Quality Impact, Construction Noise Impact, Water Quality Impact, Chemical and Waste Management, Landscape and Visual Impact shall be implemented:
 - Sufficient watering of the works site with the active dust emitting activities;
 - Limitation of the speed for vehicles on unpaved site roads;
 - Properly cover or enclosure of the stockpiles and dusty materials;
 - Good site practices on loading dusty materials;
 - Providing sufficient vehicles washing facilities at every vehicle exit point;
 - Good maintenance to the plant and equipment;
 - Use of guieter plant and Quality Powered Mechanical Equipment (QPME);
 - Use of acoustic fabric and noise barrier;
 - Using the approved Non-road Mobile Machineries (NRMMs);
 - Proper storage and handling of chemical:
 - Appropriate desilting, oil interceptors or sedimentation devices provided on site for treatment before discharge;
 - Onsite waste sorting and implementation of trip ticket system;
 - Training of the site personnel in proper waste management and chemical waste handling procedures;
 - Proper storage of the construction materials:
 - Erection of decorative screen hoarding:
 - Strictly following the Environmental Permits and Licenses:
 - Provide sufficient mitigation measures as recommended in Approved EIA Reports

Room 723 & 725, 7/F, Block B, Profit Industrial Building,

: (852)-24508238 1-15 Kwai Fung Crescent, Kwai Fong, : (852)-24508032 Hong Kong.. Email : mcl@fugro.com.hk



1.5 Status of Environmental Licences, Notifications and Permits

A summary of the relevant environmental licenses, permits and/or notifications on 1.5.1 environmental protection for this Contract is presented in Table 1.2.

Table 1.2 Relevant Environmental Licenses, Permits and/or Notifications

Environmental License / Permit / Notification	Reference Number	Valid From	Valid Till			
Environmental Permit	EP-337/2009 EP-339/2009/A EP-451/2013	23 April 2009 18 June 2009 19 September 2013	Not Applicable Not Applicable Not Applicable			
Notification pursuant to Air Pollution (Construction Dust) Regulation	395601	16 November 2015	Not Applicable			
Billing Account for Waste Disposal	A/C No.: 7023814	30 November 2015	Not Applicable			
Construction Noise Permit	GW-RE1008-16	19 October 2016	09 April 2017			
Construction Noise Permit	PP-RE0032-16	23 November 2016	15 May 2017			
Wastewater Discharge License	WT00023125-2015	6 January 2016	31 January 2021			
Chemical Waste Producer License	5213-247-C1232-12	23 November 2015	Not Applicable			

Room 723 & 725, 7/F, Block B, Profit Industrial Building,

: (852)-24508238 1-15 Kwai Fung Crescent, Kwai Fong, : (852)-24508032 Fax Hong Kong.. Email : mcl@fugro.com.hk



2. **AIR QUALITY**

2.1 **Monitoring Requirement**

In accordance with the approved EM&A Manuals, 24-hour Total Suspended Particulates (TSP) level at the designated air quality monitoring station is required. Impact 24-hour TSP monitoring should be carried out at least once every 6 days. In case of complaints, 1-hour TSP monitoring should be carried out at least 3 times per 6 days when the highest dust impacts are likely to occur. The Action and Limit Levels of the air quality monitoring are given in Appendix C.

2.2 **Monitoring Equipment**

The 24-hour TSP air quality monitoring was performed using High Volume Air Samplers (HVS) located at each of the designated monitoring station. Portable TSP Monitors would be used in case of complaints for 1-hour TSP monitoring.

Table 2.1 summarizes the equipment used in air quality monitoring.

Table 2.1 Air Quality Monitoring Equipment

Item	Brand	Model	Equipment	Serial Number
1		TE-5170 (TSP)	High Volume Sampler	
		TE-300-310X	- Mass Flow Controller	2037
	Tisch	TE-5005X	- Blower Motor Assembly	3482
		TE-5007X	- Mechanical Timer	4488
		TE-5009X	- Continuous Flow Recorder	4371
2		TE-5170 (TSP)	High Volume Sampler	
		TE-300-310X	- Mass Flow Controller	2524
	Tisch TE-5005X		- Blower Motor Assembly	4037
	TE-5007X		- Mechanical Timer	5160
		TE-5009X	- Continuous Flow Recorder	4377
3		TE-5170 (TSP)	High Volume Sampler	
		TE-300-310X	- Mass Flow Controller	2618
	Tisch	TE-5005X	- Blower Motor Assembly	3838
	G3031		- Mechanical Timer	2251
		G1051	- Continuous Flow Recorder	2307
4	Tisch	TE-5025A	HVS Sampler Calibrator	0438320 / 2456
5	*Sibata	Model LD-3B	Sibata Portable TSP Monitors	NA

Note:

No complaint of air quality was received. Therefore, no impact 1-hour TSP monitoring was conducted.

2.3 **Monitoring Methodology**

2.3.1 24-hour TSP air quality monitoring

HVS Installation

The following guidelines were adopted during the installation of HVS:

- Sufficient support is provided to secure the samplers against gusty wind.
- No two samplers are placed less than 2 meters apart.

Room 723 & 725, 7/F, Block B, Profit Industrial Building, 1-15 Kwai Fung Crescent, Kwai Fong,

: (852)-24508238 Fax : (852)-24508032 Hong Kong.. Email : mcl@fugro.com.hk



- The distance between the sampler and an obstacle, such as buildings, is at least twice the height that the obstacle protrudes above the sampler.
- A minimum of 2 meters of separation from walls, parapets and penthouses is required for rooftop samples.
- A minimum of 2 meters separation from any supporting structure, measured horizontally is required.
- No furnaces or incineration flues are nearby.
- Airflow around the samplers is unrestricted.
- The samplers are more than 20 meters from the drip line.
- Any wire fence and gate, to protect the sampler, should not cause any obstruction during monitoring.

Filters Preparation

Fiberglass filters (provided by the HOKLAS accredited laboratory) shall be used (Note: these filters have a collection efficiency of larger than 99% for particles of 0.3 µm diameter). A HOKLAS accredited laboratory (ALS Technichem (HK) Pty Ltd.) is responsible for the preparation of 24-hr conditioned and pre-weighed filter papers for monitoring team.

All filters are equilibrated in the conditioning environment for 24 hours before weighing. The conditioning environment temperature is around 25°C and not variable by more than ±3°C; the relative humidity (RH) is < 50% and not variable by more than ±5%. A convenient working RH is 40%.

Operating / Analytical Procedures

Operating / analytical procedures for the air quality monitoring are highlighted as follows:

- Prior to the commencement of the dust sampling, the flow rate of the HVS are properly set (between 0.6 m³/min and 1.7 m³/min) in accordance with the EM&A manual. The flow rate shall be indicated on the flow rate chart.
- The power supply shall be checked to ensure the samplers worked properly.
- On sampling, the samplers shall be operated for 5 minutes to establish thermal equilibrium before placing any filter media at the designated air quality monitoring station.
- The filter holding frame is then removed by loosening the four nuts and carefully a weighted and conditioned filter is centered with the stamped number upwards, on a supporting screen.
- The filter shall be aligned on the screen so that the gasket formed an airtight seal on the outer edges of the filter. Then the filter holding frame is tightened to the filter holder with swing bolts. The applied pressure should be sufficient to avoid air leakage at the edges.
- The shelter lid shall be closed and secured with the aluminum strip.
- The timer is then programmed. Information shall be recorded on the record sheet, which included the starting time, the weather condition and the filter number (the initial weight of the filter paper can be found out by using the filter number).
- After sampling, the filter shall be removed and sent to laboratory for weighing. The elapsed time is also recorded.
- Before weighing, all filters are equilibrated in a conditioning environment for 24 hours. The conditioning environment temperature should be between 25°C and 30°C and not vary by more than ±3°C; the relative humidity (RH) should be < 50% and not vary by more than ±5%. A convenient working RH is 40%. Weighing results are returned to MCL for further analysis of TSP concentrations collected by each filter.

Room 723 & 725, 7/F, Block B, Profit Industrial Building, 1-15 Kwai Fung Crescent, Kwai Fong,

: (852)-24508238 : (852)-24508032 Hong Kong.. Email : mcl@fugro.com.hk



2.3.2 1-hour TSP air quality monitoring

Operating / Analytical Procedures

The measuring procedures of the 1-hr dust meter are in accordance with the Manufacturer's instruction Manual as follows:

- Pull up the air sampling inlet cover
- Change the Mode 0 to BG once
- Push Start/Stop switch once
- Turn the knob to SENSI.ADJ and press it
- Push Start/Stop switch once
- Return the knob to the position MEASURE slowly
- Push the timer set switch to set measuring time
- Remove the cap and make a measurement

2.4 Maintenance / Calibration

24-hour TSP air quality monitoring

The following maintenance / calibration are required for the HVS:

- The high volume motors and their accessories are properly maintained. Appropriate maintenance such as routine motor brushes replacement and electrical wiring checking are made to ensure that the equipments and necessary power supply are in good working condition.
- All HVS shall be calibrated (five point calibration) using Calibration Kit upon installation and thereafter in every 3 months.
- A copy of the calibration certificates for the HVS and calibrator are provided in **Appendix** D.

2.4.2 1-hour TSP air quality monitoring

The portable TSP monitor should be calibrated at 1 year intervals

2.5 **Monitoring Locations**

- According to the EM&A Manual, three air quality monitoring locations, namely KTD1, KTD2 and KER1, are covered by this Contract within the South Apron Area of Former Kai Tak Airport. The other two air quality monitoring locations, which are identified in Cha Kwo Ling area, are farther than 500m away from the site boundary and thus not covered by this Contract. The monitoring works in Cha Kwo Ling area are covered by other Contract(s) respectively.
- 2.5.2 According to the approved alternative baseline air quality and noise monitoring locations (EPD reference: EP2/K19/A/21 Pt.5), the original monitoring locations (KTD1, KTD2 and KER1) are proposed to be replaced by alternative monitoring locations (KTD1a, KTD2a and KER1b) for air quality monitoring, they are summarized in Table 2.2 and shown in Figure 2.

Room 723 & 725, 7/F, Block B, Profit Industrial Building,

: (852)-24508238 1-15 Kwai Fung Crescent, Kwai Fong, : (852)-24508032 Fax Hong Kong.. Email : mcl@fugro.com.hk



Table 2.2 **Location of Air Quality Monitoring Station**

Monitoring Station	Location
KTD1a	Centre of Excellence in Paediatrics (Children's Hospital)
KTD2a	G/IC Zone next to Kwun Tong Bypass (Future Hospital at Site 3C1)
KER1b	Site Boundary at Cheung Yip Street

2.6 **Results and Observations**

- 2.6.1 The schedule of air quality monitoring in reporting month is provided in **Appendix E**.
- 2.6.2 No Action / Limit Level exceedance was recorded for 24-hr TSP at KTD1a, KTD2a and KER1b in the reporting month.
- No complaint of air quality was received. Therefore, no impact 1-hour TSP monitoring was 2.6.3 conducted in the reporting month.
- During the reporting month, major dust sources including loading and unloading of C&D wastes, vehicles movement were observed in the site. Non-project related construction activities at the nearby construction site and road traffic along Shing Cheong Road, Cheung Yip Street and the Kwun Tong By-pass were observed. The above factors may affect the monitoring results.
- 2.6.5 The weather conditions during the monitoring are provided in **Appendix K**.
- 2.6.6 The monitoring data of 24-hr TSP are summarized in Table 2.3. Detailed monitoring data are presented in Appendix F.

Summary of 24-hr TSP Monitoring Results Table 2.3

Parameter	Monitoring Station	Average (µg/m³)	Range (μg/ m³)	Action Level (µg/ m³)	Limit Level (µg/ m³)
24-hr TSP	KTD1a	131	60 – 174	177	
in µg/m ³	KTD2a	56	19 – 93	157	260
πι μg/πι	KER1b	128	110 – 144	172	

2.6.7 The Event and Action Plan for air quality is given in **Appendix H**.

Room 723 & 725, 7/F, Block B, Profit Industrial Building,

: (852)-24508238 1-15 Kwai Fung Crescent, Kwai Fong, : (852)-24508032 Hong Kong.. Email : mcl@fugro.com.hk



2.7 Comparison of 24-hr TSP Monitoring Results with EIA Predictions

The monitoring data of 24-hr TSP was compared with the EIA predictions as summarized in 2.7.1 **Table 2.4.**

Table 2.4 Comparison of 24-hr TSP data with EIA predictions

Monitoring Station	Receiver Reference	Predicted Maximum 24-hour TSP Concentration (µg/m³)	24-hour TSP concentration in December 2016 (µg/m³)	Average 24-hour TSP concentration in December 2016 (µg/m³)
KTD1a	KTD3	126	60 – 174	131
KTD2a	-	-	19 – 93	56
KER1b	KTD6	169	110 – 144	128

Note:

For KTD2a, there was no receiver reference in the EIA report, EIAR-174/2013. Predicted Maximum TSP Concentration extracted from Table 4.14 of EIA Report, EIAR-174/2013.

- 2.7.2 The 24-hour TSP monitoring results at KER1b was below the Predicted Maximum 24-hr TSP concentration in the approved Environmental Impact Assessment (EIA) Report and no Action / Limit Level exceedance was recorded in the reporting period.
- The 24-hour TSP monitoring result of KTD 1a on 3, 9, 15 and 20 December 2016 exceeded the prediction in the approved in the approved EIA report. However, the result did not exceed the Action Level. Mitigation measures, including water spraying and covering of stockpiles of dusty materials were adopted and observed near the monitoring station KTD1a during the site inspections in December 2016. The discrepancy between the 24-hour TSP concentration and EIA Prediction in KTD1a is considered due to dust source from the non-project related construction activities near the monitoring station and the road travel along Shing Fung Road.

Room 723 & 725, 7/F, Block B, Profit Industrial Building,

: (852)-24508238 : (852)-24508032 1-15 Kwai Fung Crescent, Kwai Fong, Fax Hong Kong.. Email : mcl@fugro.com.hk



3. **NOISE**

3.1 **Monitoring Requirement**

In accordance with the approved EM&A Manuals, Leg (30min) monitoring is conducted for at least once a week during the construction phase between 0700 and 1900 on normal weekdays at the designated monitoring locations.

3.2 **Monitoring Equipment**

The sound level meter used in noise monitoring will comply with the International Electrotechnical Commission Publication (IEC) 651:1979 (Type 1) and 804:1985 (Type 1) specifications as referred to in the Technical Memorandum issued under the Noise Control Ordinance (NCO).

Sound level calibrator will be used for the on-site calibration of the meter. This calibrator complies with the IEC Publication 942 (1988) Class 1 and ANSI S1.40 - 1984. Noise measurements were only accepted to be valid if the calibration levels from before and after the measurement agree to within 1.0dB.

Measurements shall be recorded to the nearest 0.1dB. This noise monitors are programmed to measure A-weighted equivalent continuous sound pressure level at 30-minute intervals between 0700 and 1900 on normal weekdays at least once a week when construction activities are underway.

Table 3.1 summarizes the noise monitoring equipment model being used for this project.

Table 3.1 **Noise Monitoring Equipment**

Item	Brand	Model	Equipment	Serial Number
1	Casella	CEL-63X Series	Integrating Sound Level Meter	1057063
2	Casella	CEL-633A Series	Integrating Sound Level Meter	3756072
3	Casella	CEL-633A Series	Integrating Sound Level Meter	3756084
4	Casella	CEL-633A Series	Integrating Sound Level Meter	3756127
5	Casella	CEL-120/1	Calibrator	5230736
6	Casella	CEL-120/1	Calibrator	5230742
7	Casella	CEL-120/1	Calibrator	4358251
8	Smart Sensor	AR816+	Wind Speed Anemometer	MC-A-001

3.3 **Monitoring Parameters and Frequency**

Table 3.2 presents the noise monitoring parameters and frequencies.

Table 3.2 Monitoring Parameters and Frequencies of Noise Monitoring

Parameter	Frequency and Period
LAeq (30min)	At each station at 0700-1900 hours on normal weekdays at a frequency
L10 and L90 will be recorded for reference	of once a week

Room 723 & 725, 7/F, Block B, Profit Industrial Building, 1-15 Kwai Fung Crescent, Kwai Fong,

: (852)-24508238 Fax : (852)-24508032 Hong Kong. Email : mcl@fugro.com.hk



3.4 **Monitoring Methodology**

The monitoring procedures are as follows:

- The monitoring station is set at a point 1m from the exterior of the sensitive receivers building façade and set at a position 1.2m above the ground.
- The battery condition is checked to ensure good functioning of the meter.
- Parameters such as frequency weighting, the time weighting and the measurement time are set as follows:

frequency weighting: A

time weighting: Fast

measurement time: Weekly 30 minutes between 0700-1900 on normal weekdays

- Prior to and after noise measurement, the meter shall be calibrated using the calibrator for 94.0 dB at 1000 Hz. If the difference in the calibration level before and after measurement is more than 1.0 dB, the measurement will be considered invalid and repeat of noise measurement is required after re-calibration or repair of the equipment.
- Noise monitoring should be cancelled in the presence of fog, rain, and wind with a steady speed exceeding 5 m/s, or wind with gusts exceeding 10 m/s.
- Noise measurement should be paused during periods of high intrusive noise if possible and observation shall be recorded when intrusive noise is not avoided.
- At the end of the monitoring period, the Leg, L10 and L90 are recorded. In addition, site conditions and noise sources are recorded on a standard record sheet.

3.5 **Maintenance / Calibration**

Maintenance and Calibration procedures are as follows:

- The microphone head of the sound level meter and calibrator should be cleaned with a soft cloth at quarterly intervals.
- The sound level meter and calibrator should be calibrated annually by a HOKLAS laboratory.
- Relevant calibration certificates are provided in **Appendix D**.

3.6 **Monitoring Locations**

- According to the EM&A Manual, three noise monitoring locations, namely KTD1, KTD2 and KER1, are covered by this Contract within the South Apron Area of Former Kai Tak Airport. The other two noise quality monitoring locations, which are identified in Cha Kwo Ling area, are farther than 300m away from the site boundary and thus not covered by this Contract. The monitoring works in Cha Kwo Ling area are covered by other Contract(s) respectively.
- 3.6.2 According to the approved alternative baseline air quality and noise monitoring locations (EPD reference: EP2/K19/A/21 Pt.5), the original monitoring locations (KTD1, KTD2 and KER1) are proposed to be replaced by alternative monitoring locations (KTD1a, KTD2a and KER1b) for noise monitoring, they are summarized in **Table 3.3** and shown in **Figure 2**.

Room 723 & 725, 7/F, Block B, Profit Industrial Building,

: (852)-24508238 1-15 Kwai Fung Crescent, Kwai Fong, Fax : (852)-24508032 Hong Kong.. Email : mcl@fugro.com.hk



Table 3.3 **Location of Noise Monitoring Station**

Monitoring Station	Location
KTD1a	Centre of Excellence in Paediatrics (Children's Hospital)
KTD2a	G/IC Zone next to Kwun Tong Bypass (Future Hospital at Site 3C1)
KER1b	Site Boundary at Cheung Yip Street

3.7 **Results and Observations**

- 3.7.1 The schedule of noise monitoring in reporting month is provided in **Appendix E**.
- 3.7.2 During the monitoring month, at KTD1a, non-project related construction activities at the nearby construction site and road traffic along Shing Cheong Road were observed in the surroundings. At KTD2a, road traffic along the Kwun Tong By-pass was observed. At KER1b, road traffic along Cheung Yip Street was observed. Major noise sources including noise emission from plant & PME and some other construction activities, travel of vehicles, loading and unloading of C&D waste were observed in the site. The above factors may affect the monitoring results.
- No raining and wind with speed over 5 m/s was observed during noise monitoring according to 3.7.3 the onsite observation. The weather conditions during the monitoring month are provided in Appendix K.
- 3.7.4 The noise monitoring data are summarized in Table 3.4. Detailed monitoring data are presented in Appendix G.

Table 3.4 Summary of Noise Impact Monitoring Results

Time Period	Leq _(30min) dB(A) (Range) Noise Monitoring Stations		Action Level	Limit Level	
	KTD1a	KTD2a	KER1b		
0700-1900 hrs on normal weekdays	68 - 71	63 - 69	64 - 74	When one documented complaint is received	75 dB(A)

Note:

KTD1a: Façade Measurement

KTD2a & KER1b: Free-field measurement (+3dB(A) correction has been applied)

- 3.7.5 No Action / Limit Level exceedance was recorded for construction noise in the reporting month.
- 3.7.6 The Action and Limit Levels for noise impact monitoring have been set are presented in Appendix C.
- 3.7.7 The Event and Action Plan for noise is given in **Appendix H**.

Room 723 & 725, 7/F, Block B, Profit Industrial Building,

: (852)-24508238 1-15 Kwai Fung Crescent, Kwai Fong, : (852)-24508032 Hong Kong.. Email : mcl@fugro.com.hk



3.8 **Comparison of Noise Monitoring Results with EIA Predictions**

The noise monitoring data was compared with the EIA predictions as summarized in **Table 3.5**. 3.8.1

Table 3.5 Comparison of Noise Monitoring data with EIA predictions

Monitoring Station	Receiver Reference	Maximum Predicted Mitigated Construction Noise Level, dB(A)	Leq _(30min) dB(A) in December 2016
KTD1a	KTD1	74	68 - 71
KTD2a	KTD2	75	63 - 69
KER1b	KER1	75	64 - 74

Note:

Maximum Predicted Mitigated Construction Noise Level extracted from Table 5.13 of EIA Report, EIAR-174/2013.

3.8.2 The impact noise monitoring results in the reporting month did not exceed the Maximum Predicted Mitigated Construction Noise Level in the approved Environmental Impact Assessment (EIA) Report and no Action / Limit Level exceedance was recorded in the reporting period.

Room 723 & 725, 7/F, Block B, Profit Industrial Building, 1-15 Kwai Fung Crescent, Kwai Fong,

: (852)-24508238 : (852)-24508032 Hong Kong.. Email : mcl@fugro.com.hk



4. LANDSCAPE AND VISUAL

4.1 **Audit Requirements**

- 4.1.1 As per the Trunk Road T2 EM&A Manual, the landscape and visual mitigation measures during the construction phase shall be audited by a Registered Landscape Architect, as a member of the Environmental Team, at least once every two weeks to ensure compliance with the intended aims of the measures.
- 4.1.2 According to the Kai Tak Development EM&A Manual, measures to mitigate landscape and visual impacts during construction should be checked to ensure compliance with the intended aims of the measures. The progress of the engineering works shall be regularly reviewed onsite to identify the earliest practical opportunities for the landscape works to be undertaken. The ET shall report on the Contractor's compliance on a weekly basis.

4.2 **Results and Observations**

- 4.2.1 To monitor and audit the implementation of landscape and visual mitigation measures, five weekly Landscape and Visual Site audits were carried out on 1, 8, 14, 21 and 29 December 2016 and three of them, 1, 8 and 21 December 2016 were carried out by a Registered Landscape Architect. The weekly Landscape and Visual Impact reports were counter-signed by IEC as according to the requirement of EM&A Manual (AEIAR-130/2009).
- During the Site audit on 14 December 2016, it is observed that open stockpiles at Portion I were not fully covered with impervious sheeting. The item was rectified by the Contractor and inspected on 21 December 2016.
- 4.2.3 During the Site audit on 29 December 2016, it is observed that open stockpiles at Portion I were not fully covered by impervious sheeting. The item was rectified by the Contractor and inspected on 5 January 2016.
- Should non-compliance of the landscape and visual impact occur, action in accordance to the event action plan presented in **Appendix H** shall be carried out.

Room 723 & 725, 7/F, Block B, Profit Industrial Building, 1-15 Kwai Fung Crescent, Kwai Fong,

: (852)-24508238 : (852)-24508032 Hong Kong.. Email : mcl@fugro.com.hk



5. **WASTE MANAGEMENT**

5.1 **Audit Requirements**

- The effective management of waste arising during the construction phase will be monitored through the site audit programme. Regular audits and site inspections should be carried out to ensure that the recommended good site practices and other mitigation measures are implemented by the Contractor.
- 5.1.2 The audit should look at all aspects of on-site waste management practices including the waste generation, storage, recycling, transport and disposal. The aims of waste audit are:
 - to ensure the waste arising from the works are handled, stored, collected, transferred and disposed of in an environmentally acceptable manner;
 - verify the implementation status and evaluate the effectiveness of the mitigation measures; and
 - to encourage the reuse and recycling of material.

5.2 **Results and Observations**

- C&D materials and wastes sorting were carried out on site. Receptacles were available for 5.2.1 C&D wastes and general refuse collection.
- 5.2.2 The amount of wastes generated by the site activities in the reporting month is shown in Appendix I.
- 5.2.3 The Contractor is advised to properly maintain on site C&D materials and wastes collection, sorting and recording system and maximize reuse / recycle of C&D materials and wastes. The Contractor is reminded to properly maintain the site tidiness and dispose of the wastes accumulated on site regularly and properly.
- The Contractor is reminded that chemical waste containers should be properly treated and stored temporarily in designated chemical waste storage area on site in accordance with the Code of Practice on the Packaging, Labelling and Storage of Chemical Wastes.

Room 723 & 725, 7/F, Block B, Profit Industrial Building,

: (852)-24508238 1-15 Kwai Fung Crescent, Kwai Fong, : (852)-24508032 Hong Kong.. Email : mcl@fugro.com.hk



6. SITE INSPECTION

6.1 **Site Inspection**

- Site inspections were carried out weekly to monitor the implementation of proper environmental pollution control and mitigation measures for the Project. A summary of the mitigation measures implementation schedule is provided in **Appendix J**.
- 6.1.2 In the reporting month, five site inspections were carried out on 1, 8, 14, 21 and 29 December 2016. Two of them, held on 14 and 21 December 2016 were the joint inspections with the IEC, ER, the Contractor and the ET.
- 6.1.3 No outstanding issues were reported during the reporting month. Details of observations recorded during the site inspections are summarized in **Appendix M**.
- 6.1.4 All the follow-up actions requested by Contractor's ET and IEC during the site inspections were undertaken as reported by the Contractor and confirmed in the following weekly site inspection conducted during the reporting month.

Room 723 & 725, 7/F, Block B, Profit Industrial Building,

: (852)-24508238 1-15 Kwai Fung Crescent, Kwai Fong, : (852)-24508032 Hong Kong.. Email : mcl@fugro.com.hk



7. **ENVIRONMENTAL COMPLAINT AND NON-COMPLIANCE**

7.1 **Environmental Exceedance**

No Action / Limit Level exceedance was recorded for 24-hr TSP and construction noise at KTD1a, KTD2a and KER1b in the reporting month.

7.2 **Complaints, Notification of Summons and Prosecution**

No complaint, inspection notice, notification of summons or prosecution was received in this reporting month. Cumulative complaint log, summaries of complaints, notification of summons and successful prosecutions are presented in Appendix L.

Room 723 & 725, 7/F, Block B, Profit Industrial Building,

: (852)-24508238 1-15 Kwai Fung Crescent, Kwai Fong, : (852)-24508032 Hong Kong.. Email : mcl@fugro.com.hk



8. **IMPLEMENTATION STATUS OF ENVIRONMENTAL MITIGATION MEASURES**

8.1 **Implementation Status**

8.1.1 The Contractor has implemented environmental mitigation measures and requirements as stated in the EIA Reports, the EP and the EM&A Manuals. The implementation status of the mitigation measures during the reporting month is summarized in Appendix J. Status of required submission under the EP during the reporting period is summarized in Table 8.1.

Table 8.1 Status of Required Submission under Environmental Permit

dable 0.1 Status of Nequired Submission under Environmental Lemm						
EP Condition	Submission	Submission Date				
EP-337/2009						
Condition 2.3	Management Organization of Main Construction Companies	18/12/2015				
Condition 2.4	Design Drawing of the Project	18/12/2015				
Condition 2.11	Landscape Mitigation Plan(s)	18/12/2015				
Condition 3.3	Monthly EM&A Report (November 2016)	13/12/2016				
EP-339/2009/A						
Condition 2.4	Management Organization of Main Construction Companies	18/12/2015				
Condition 2.5	Design Drawing of the Project	18/12/2015				
Condition 3.3	Monthly EM&A Report (November 2016)	13/12/2016				
EP-451/2013						
Condition 2.3	Management Organization of Main Construction Companies	18/12/2015				
Condition 2.4	Design Drawing of the Project	18/12/2015				
Condition 2.5	Landscape Mitigation Plan(s)	18/12/2015				
Condition 2.10	Supplementary Contamination Assessment Report	18/12/2015				
Condition 3.3	Baseline Monitoring Report	12/2/2016				
Condition 3.4	Monthly EM&A Report (November 2016)	13/12/2016				

Room 723 & 725, 7/F, Block B, Profit Industrial Building,

: (852)-24508238 1-15 Kwai Fung Crescent, Kwai Fong, : (852)-24508032 Hong Kong.. Email : mcl@fugro.com.hk



9. **FUTURE KEY ISSUES**

9.1 **Construction Programme for the Next Two Months**

- Temporary utility diversion;
- Implementation of Temporary Traffic Arragement (TTA);
- Construction of Socket H piles;
- Construction of Supporting Underground Structure (SUS).
- Construction of Subway B;
- Construction of guide walls and D-walls; and
- Construction of District Cooling System Works.

9.2 **Key Issues for the Coming Month**

9.2.1 Potential environmental impacts arising from the above construction activities are mainly associated with construction dust, construction noise, water quality, waste management and landscape and visual impact.

9.3 **Monitoring Schedules for the Next Three Months**

9.3.1 The tentative schedules for environmental monitoring in the coming three months are provided in Appendix E.

Room 723 & 725, 7/F, Block B, Profit Industrial Building, 1-15 Kwai Fung Crescent, Kwai Fong,

: (852)-24508238 : (852)-24508032 Hong Kong. Email : mcl@fugro.com.hk



10. CONCLUSIONS

- 10.1.1 24-hour TSP impact monitoring and construction noise monitoring were carried out in the reporting month, no Action / Limit Level exceedance was recorded during the period.
- 10.1.2 No complaint of air quality was received. Therefore, no impact 1-hour TSP monitoring was conducted in the reporting month.
- 10.1.3 Five environmental site inspections were carried out in December 2016. Recommendations on mitigation measures on air quality, water quality, noise, waste management and landscape and visual impact were given to the Contractor for remediating the deficiencies identified during the site inspections.
- 10.1.4 Five weekly Landscape and Visual Site audits were carried out on 1, 8, 14, 21 and 29 December 2016 and three of them, 1, 8 and 21 December 2016 were carried out by a Registered Landscape Architect in the reporting month. The weekly Landscape and Visual Impact reports were counter-signed by IEC as according to the requirement of EM&A Manual (AEIAR-130/2009).
- 10.1.5 Referring to the Contractor's information, no environmental complaint, notification of summons and successful prosecution was received in the reporting month.

10.2 **Comment and Recommendations**

- 10.2.1 The recommended environmental mitigation measures, as proposed in the EIA reports and EM&A Manuals shall be effectively implemented to minimize the potential environmental impacts from the Project. The EM&A programme would effectively monitor the environmental impacts generated from the construction activities and ensure the proper implementation of mitigation measures.
- 10.2.2 According to the environmental audit performed in the reporting month, the following recommendations were made:

Air Quality Impact

Open stockpiles shall be covered by unobtrusive sheeting to prevent dust emission.

Construction Noise Impact

The door of air compressor shall be closed in order to reduce noise impact.

Water Quality Impact

No specific observation was identified in the reporting month.

Chemical and Waste Management

- Sufficient waste disposal points and regular collection for disposal shall be provided.
- Chemical oil shall be stored properly. Drip tray shall be provided.

Landscape and Visual Impact

Open stockpiles shall be covered by unobtrusive sheeting to prevent dust and dirt spreading to adjacent landscape areas and vegetation, and to create a neat and tidy visual appearance.

Room 723 & 725, 7/F, Block B, Profit Industrial Building,

: (852)-24508238 1-15 Kwai Fung Crescent, Kwai Fong, : (852)-24508032 Hong Kong.. Email : mcl@fugro.com.hk



General Condition

Stagnant water was found in the storage area of construction materials. Stagnant water shall be removed.

Permit / Licenses

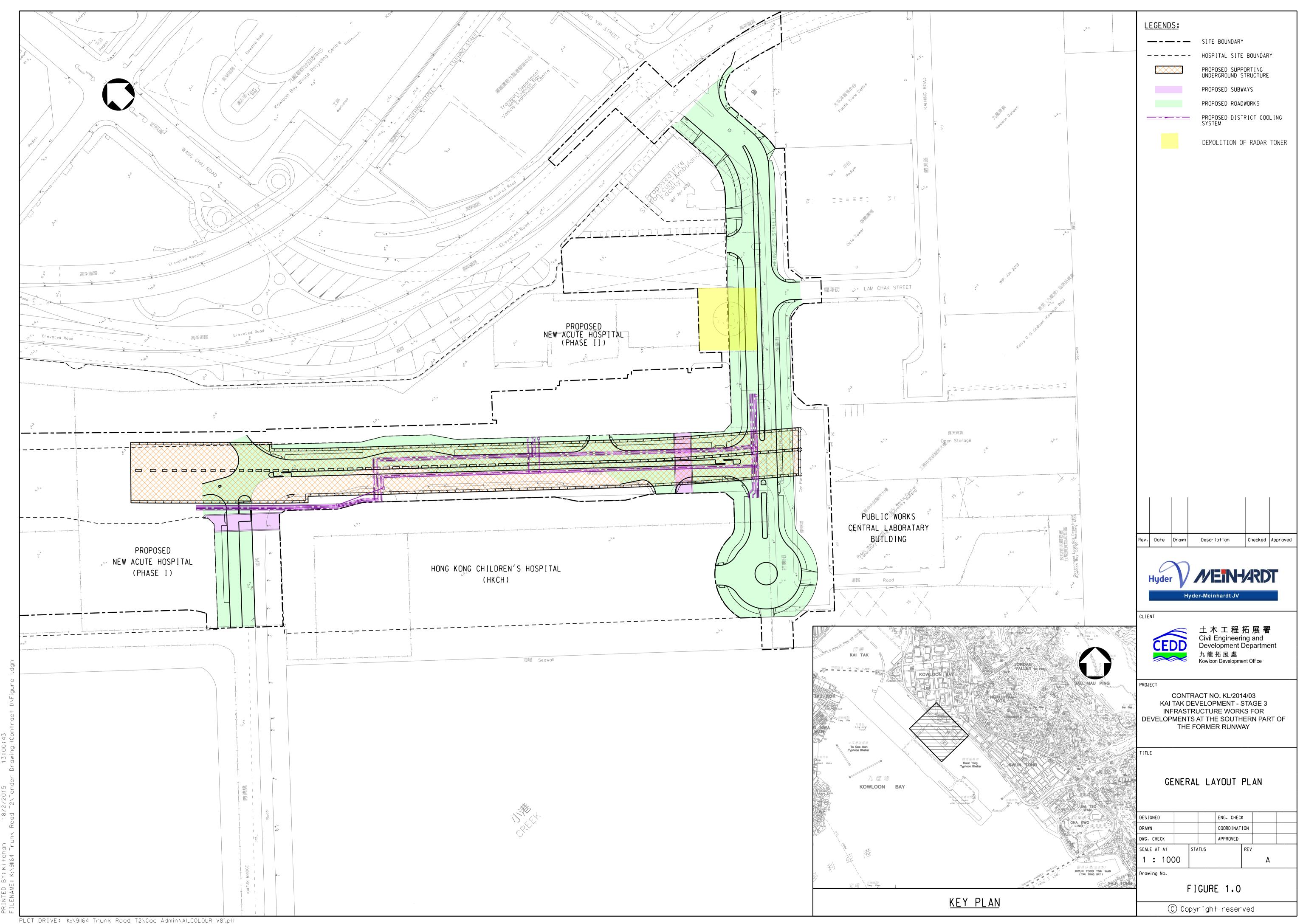
No specific observation was identified in the reporting month.

Room 723 & 725, 7/F, Block B, Profit Industrial Building, 1-15 Kwai Fung Crescent, Kwai Fong, Hong Kong.. : (852)-24508238 : (852)-24508032 : mcl@fugro.com.hk Fax Email



Figure 1

Project General Layout



Room 723 & 725, 7/F, Block B, Profit Industrial Building, 1-15 Kwai Fung Crescent, Kwai Fong, Hong Kong.. Tel : (852)-24508238 Fax : (852)-24508032 Email : mcl@fugro.com.hk



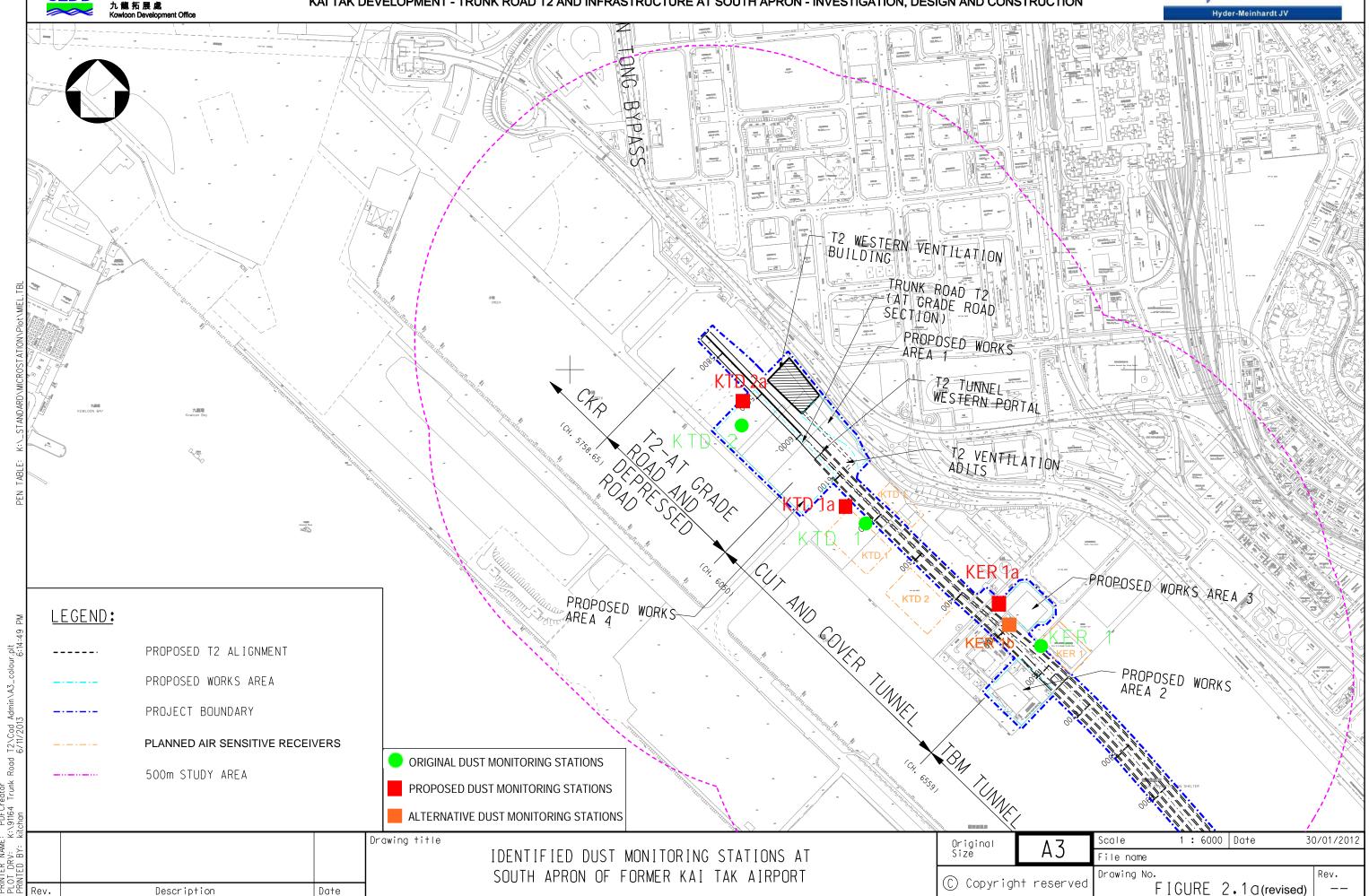
Figure 2

Air and Noise Monitoring Locations

土木工程拓展署
Civil Engineering and
Development Department
九龍拓展處
Kowloon Development Office

AGREEMENT NO. CE 38/2008(HY) KAI TAK DEVELOPMENT - TRUNK ROAD T2 AND INFRASTRUCTURE AT SOUTH APRON - INVESTIGATION, DESIGN AND CONSTRUCTION

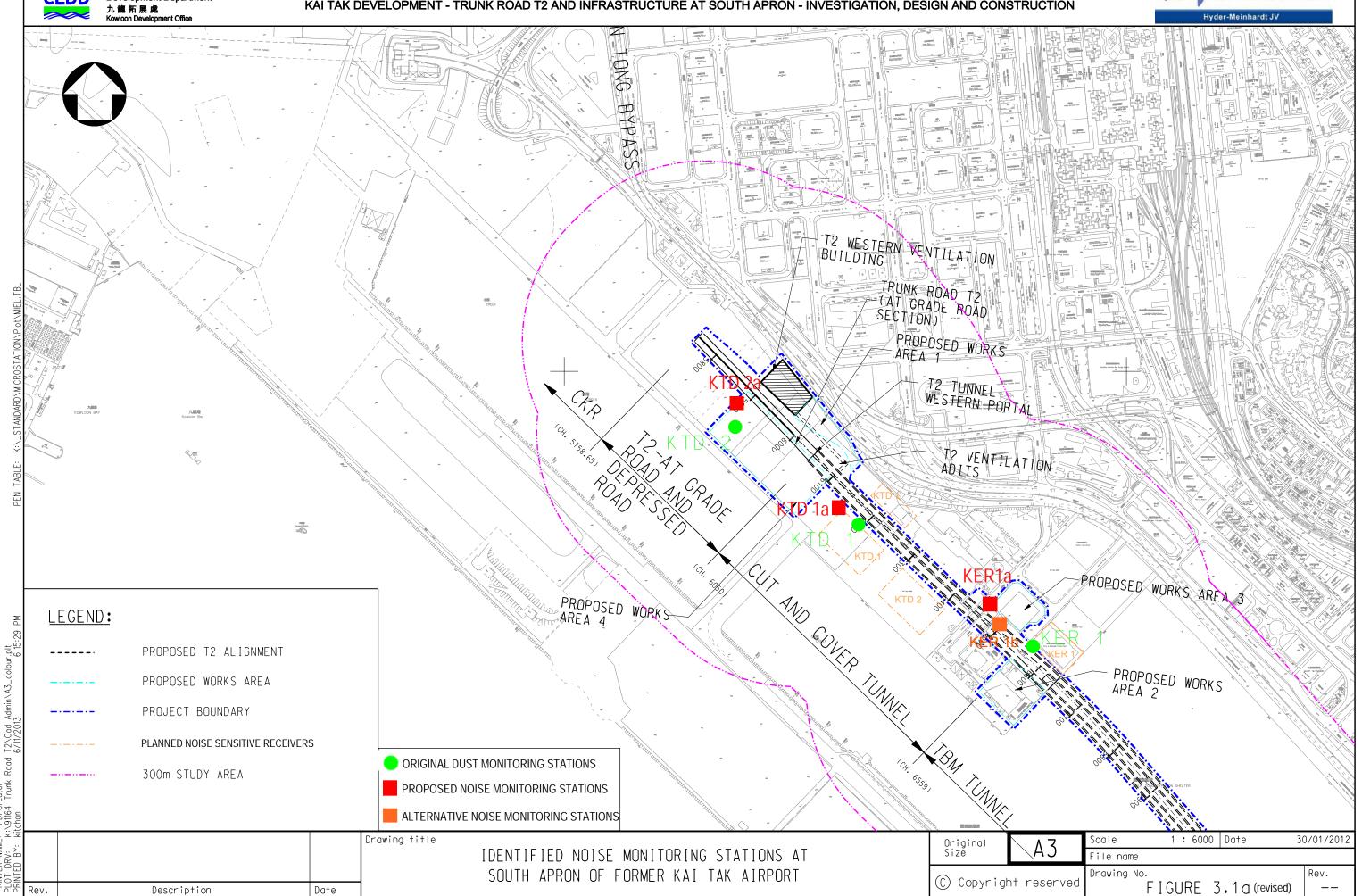




土木工程拓展署
Civil Engineering and
Development Department
九龍拓展處
Kowloon Development Office

AGREEMENT NO. CE 38/2008(HY) KAI TAK DEVELOPMENT - TRUNK ROAD T2 AND INFRASTRUCTURE AT SOUTH APRON - INVESTIGATION, DESIGN AND CONSTRUCTION





Room 723 & 725, 7/F, Block B, Profit Industrial Building, 1-15 Kwai Fung Crescent, Kwai Fong, Hong Kong.. : (852)-24508238 : (852)-24508032 : mcl@fugro.com.hk Tel Fax Email



Appendix A

Construction Programme



KL/2014/03 Kai Tak Development - Stage 3 Infrastructure Works for Developments at the Southern Part of the Former Runway



	nhardt JV								九龍拓展處 Kowloon Development Office
y ID	Activity Name	Orig Dur	Rem Dur	Start	Finish	ember 17	December 18	January 19	February N
I /2014/03 Sto	age 3 Infrastructure Works for Developments at the Southern Part of the Forme			04-Jan-16 A	12-Jun-19	13 20	27 04 11 18 25	01 08 15 22	29 05 12 19 26
	•	1190		01-Feb-16 A	12-Jun-19				
roject Key Dat General Submis		321		11-May-16 A					
		203		11-May-16 A	-				
	Approval of the CIA report submissions for Zone 1	56		14-Sep-16 A	06-Jan-17			Approval of the CIA re	port submissions for Zone 1
	Revise & resubmit CIA Report for Zone 2 to 4	30		11-May-16 A					evise & resubmit CIA Report for Zone 2 to
					24-Jan-17				
	Approval of the CIA report submissions	56	56		21-Mar-17				
	sign Submission and Approval	225		12-Jul-16 A	21-Mar-17			<u> </u>	
	US Tunnel box from (CH6+150 to CH6+220)	56	38		06-Jan-17			Engine only positions and	
	Engineer's review and approval	56		12-Jul-16 A	06-Jan-17			Engineer's review and	pprovai
	US D-wall from (CH6+291 to CH6+568)	86		13-Jul-16 A	13-Dec-16				
	Engineer's review and approval (SUS D-Wall from Westbound CH6+291 to CH6+467)	21		13-Jul-16 A	11-Dec-16			approval (SUS D-Wall from We	
K-PA-ADS-1550	Engineer's review and approval (SUS D-Wall from Westbound CH6+467 to CH6+568)	28	14	13-Jul-16 A	13-Dec-16		Engineer's review a	nd approval (SUS D-Wall from V	Vestbound CH6+467 to CH6+568)
Package B06 : SU	US Top & base slab and intermediate wall from (CH6+220 to CH6+568)	222	112	12-Aug-16 A	21-Mar-17				
K-PA-ADS-1420	Revise & resubmit DDA drawing (SUS Top & Base slab and Intermediate wall from CH6+220 to CH6+568)	28	56	12-Aug-16 A	24-Jan-17			R	evise & resubmit DDA drawing (SUS Top
K-PA-ADS-1430	Engineer's review and approval	56	56	25-Jan-17	21-Mar-17				
Programming /	Reporting	28	48	09-Jun-16 A	16-Jan-17				
Works Programm	ne	28	48	09-Jun-16 A	16-Jan-17				
K-PA-GSP-4300	Acceptance of the Works Programme	28	48	09-Jun-16 A	16-Jan-17			Acceptance	of the Works Programme
Major Tempora	ary Works Design	225	134	24-Aug-16 A	12-Apr-17				
K-PA-GSP-6820	ELS design for construction of SUS from CH6+220 to CH6+291 in Zone 2 - horizontal members	56	56	16-Feb-17	12-Apr-17				
K-PA-GSP-6835	ELS design for construction of SUS from CH6+291 to CH6+568 in Zone 4 - horizontal members	56	48	16-Nov-16 A	16-Jan-17			!	for construction of SUS from CH6+291 to
K-PA-GSP-6870	Temporary vehicular and pedestrian access for HKCH	35	14	24-Aug-16 A	13-Dec-16		Temporary vehicula	and pedestrian access for HKC	Н
K-PA-GSP-6880	Formwork and falsework design for construction of tunnel box structure	56	45	02-Nov-16 A	13-Jan-17			Formwork and	falsework design for construction of tunne
K-PA-GSP-8860	Pumping Test for SUS Cofferdam in Zone 4	50	50	21-Jan-17	11-Mar-17				
K-PA-GSP-9100	Temporary support for existing 132kV CLP cable across SUS at CH6+560	35	20	16-Nov-16 A	19-Dec-16		Temporary s	upport for existing 132kV CLP	able across SUS at CH6+560
K-PA-GSP-9250	ELS design for construction of existing seawall	35	35	09-Feb-17	15-Mar-17				
K-PA-GSP-9260	Design review for revised construction sequence of Ventilition Adit 2 for Zone 1 CH6+185 to CH6+220	28	16	26-Nov-16 A	15-Dec-16		Design review for	revised construction sequence of	f Ventilition Adit 2 for Zone 1 CH6+185
Major Construc	ction Works Method Statement	165	90	06-Sep-16 A	27-Feb-17			i 	
K-PA-GSP-7145	Engineer's comments and approval for Method statement of Excavation and ELS for SUS Construction for Zone	1 28	14	06-Sep-16 A	13-Dec-16		Engineer's comment	s and approval for Method states	nent of Excavation and ELS for SUS Cons
K-PA-GSP-7150	Method statement of Excavation and ELS for SUS Construction for Zone 3	28	28		27-Feb-17				M
K-PA-GSP-7316	Engineer's comments and approval	28	11	28-Oct-16 A	10-Dec-16		Engineer's comments ar	; ad approval	
K-PA-GSP-7400	Method statement for Construction of tunnel box structure for Zone 1	28		26-Nov-16 A	27-Dec-16		Me	thod statement for Construction	of tunnel box structure for Zone 1
K-PA-GSP-7405	Engineer's comments and approval	28	28		24-Jan-17			E	ngineer's comments and approval
K-PA-GSP-7490	Method statement for Erection and Removal of the temporary vehicular and pedestrian access for HKCH	28	28		10-Jan-17			Method statement	for Erection and Removal of the temporar
K-PA-GSP-7495	• • • • • • • • • • • • • • • • • • • •	28	28		07-Feb-17				Engineer's comments and a
K-PA-GSP-7500	Method statement for Erection and Removal of the temporary support for the utilities	28		26-Nov-16 A	23-Dec-16		Method	statement for Erection and Remo	wal of the temporary support for the utiliti
11 111 001 7000	Engineer's comments and approval	20	27	20 1107 1071	20-Jan-17			 	er's comments and approval





3 MRP Dec 2016 - Feb 2017

Project ID :12 3MPR Dec - Feb 17 Layout : KL201403 WP3 3MRP Page 1 of 7

3 Months Rolling Programme						
Date	Revision	Checked	Approved			
30-Nov-16	3MPR Dec 16 - Feb 17					



KL/2014/03 Kai Tak Development - Stage 3 Infrastructure Works for Developments at the Southern Part of the Former Runway



	ardt JV								Kowloon Development Office
y ID	Activity Name		Orig Dur	Rem Dur	Start	Finish	ember 17	December 18	January February Mar 19 20 21
K-PA-GSP-9270	Method Statement f	For revised construction sequence of Ventilition Adit 2 for Zone 1 CH6+185 to CH6+220	18	18	02-Dec-16	19-Dec-16	13 20		01 08 15 22 29 05 12 19 26 nent for revised construction sequence of Ventilition Adit 2 for Zone 1 CH6-
K-PA-GSP-9280			28	28		16-Jan-17			Engineer's comments and approval
Temporary Utilit	_	••	175	116	05-Sep-16 A	25-Apr-17			
Temporary Diversion			175		05-Sep-16 A	25-Apr-17			
		storm drain at zone 4	60		05-Sep-16 A	23-Dec-16		Diversion	of 2100 storm drain at zone 4
		ng of DN600 MS pipe and manhole (N-CP-1) at zone 4 for HKCH connection	25	25	•	27-Feb-17		-	Exca
		ng of DN300 MS pipe and manhole (FMH23-15D) at zone 4	70	70		25-Apr-17			
Temporary Diversion		· · · · · · · · · · · · · · · · · · ·	47		31-Oct-16 A	04-Feb-17			
Laying Proposed (TOTAS	47		31-Oct-16 A	03-Feb-17		-	
		or DN600 MS & DI fresh watermain at subway B & zone 1	15		31-Oct-16 A	25-Jan-17			Excavation trench for DN600 MS & DI fres
		·	20		21-Nov-16 A	03-Feb-17			Laying DN600 MS & DI fresh wa
		& DI fresh watermain at subway B & zone 1		0	21-N0V-10 A				DI connected (X4)
	DN450 DI connect		0	0		23-Dec-16		◆ DN300 DI connected (X5)	T Connected (A+)
	DN300 DI connect		0	0		03-Dec-16		◆ DN300 DI connected (X5)	
	DN300 DI connect	ed (X6)	0	0		03-Dec-16		◆ DN300 DI connected (X6)	
Laying Proposed (46		31-Oct-16 A	04-Feb-17			
		for DN300 MS salt watermain at subway B & zone 1	18	5	31-Oct-16 A	25-Jan-17			Excavation trench for DN300 MS salt water
K-PA-TUD-1220	Laying DN300 MS	salt watermain at subway B & zone 1	20	5	21-Nov-16 A	04-Feb-17			Laying DN300 MS salt waterma
K-PA-TUD-2250	DN300 DI connect	ed (Y2 and Y3)	0	0		19-Dec-16		•	nnected (Y2 and Y3)
K-PA-TUD-2340	DN250 DI connect	ed (Y4)	0	0		02-Dec-16		◆ DN250 DI connected (Y4)	
K-PA-TUD-2350	DN250 DI connect	ed (Y5)	0	0		02-Dec-16		◆ DN250 DI connected (Y5)	
Temporary Diversion	ion for CLP Cable o	at CH6+560	71	45	17-Oct-16 A	24-Jan-17			
K-PA-TUD-3300	Trench excavation	for cable diversion at zone 4 - stage 1	22	8	17-Oct-16 A	08-Dec-16			diversion at zone 4 - stage 1
K-PA-TUD-3500	Trench excavation	for cable diversion at zone 4 - stage 2	22	22	09-Dec-16	06-Jan-17			Trench excavation for cable diversion at zone 4 - stage 2
K-PA-TUD-3600	CLP cable slewing	works at zone 4 by CLP	0	0		24-Jan-17			◆ CLP cable slewing works at zone 4 by CLP
K-PA-TUD-3650	Erection temporary	support to utilities at zone 4	5	5	19-Jan-17	24-Jan-17			Erection temporary support to utilities at zone
Temporary Diversion	ion for Sewage Risi	ng Main	10	16	15-Nov-16 A	17-Dec-16			
K-PA-TUD-1600	Construction of DN	750 sewage pipe and manhole - stage 1	10	16	15-Nov-16 A	17-Dec-16		Construction of I	N750 sewage pipe and manhole - stage 1
Temporary Diversion	ion for Telecommu	nication Cable	18	18	04-Jan-17	24-Jan-17			
K-PA-TUD-4000	Diversion of Fibre	cable (PCCW)	18	18	04-Jan-17	24-Jan-17			Diversion of Fibre cable (PCCW)
K-PA-TUD-4050	Diversion of Fibre	optical cable (HGC)	18	18	04-Jan-17	24-Jan-17		-	Diversion of Fibre optical cable (HGC)
Temporary Traff	 fic Management		212	90	31-Jul-16 A	27-Feb-17		-	
Temp Traffic Arran			212	90	31-Jul-16 A	27-Feb-17		-	
		al of TTA schemes-TTA stage 2 for D-wall W/B at Zone 2	90		31-Jul-16 A	28-Jan-17			Submit and approval of TTA schemes-TT
		al of TTA schemes-TTA stage 3 for re-construction of Cheung Yip Street	90	90		27-Feb-17	ļ		Subn
Materials Procur			921		01-Feb-16 A	25-Sep-18			
ELS struct / wali	` "		360		10-Jun-16 A	25-Sep-17			
K-PA-MP-1150		elivery to site	360	300		25-Sep-17			
Chilled Water Pi	_		630	630		25-Sep-18		-	





3 MRP Dec 2016 - Feb 2017

Project ID :12 3MPR Dec - Feb 17 Layout : KL201403 WP3 3MRP Page 2 of 7

Date	Revision	Checked	Approved
30-Nov-16	3MPR Dec 16 - Feb 17		

Hyder MEIN-ARDT KL/2014/03 Kai Tak Development - Stage 3 Infrastructure Works for Developments at the Southern Part of the Former Runway CEDD K-PA-MP-1300 Place Order 04-Jan-17 0 630 K-PA-MP-1350 Manufacturing & delivery to site 630 04-Jan-17 25-Sep-18 160 01-Feb-16 A 08-May-17 **Steel H-Pile** 08-May-17 K-PA-MP-1250 Manufacturing & delivery to site 160 01-Feb-16 A **Prelimiaries** 925 11-Mar-16 A 12-Jun-19 K-DR-PRE-1800 Submission of time-lapsed photographs and viedo 12-Jun-19 1190 925 11-Mar-16 A 30-Nov-16 24-Dec-16 **Barge Loading Facilities** Set up temporary barging point K-DR-PRE-1450 Set up temporary barging point 21 21 30-Nov-16 23-Dec-16 ◆ Operation of the barging point K-DR-PRE-1480 Operation of the barging point 0 0 24-Dec-16 240 19-Jul-16 A 27-Jul-17 Instrumentation and Monitoring 82 19-Jul-16 A 11-Mar-17 **Westbound Instrumentation and Monitoring** Extensomter (EXT) 15 23-Feb-17 11-Mar-17 15 K-IM-EXT-1370 Installation of EXT at Zone 3 15 23-Feb-17 11-Mar-17 Piezometer/Standpipe (PZR) 179 55 19-Jul-16 A 08-Feb-17 K-IM-PZR-1360 Installation of PZR at Zone 2 15 15 19-Jan-17 08-Feb-17 K-IM-PZR-1370 Installation of PZR at Zone 3 30 05-Aug-16 A 06-Jan-17 K-IM-PZR-1380 Installation of PZR at Zone 4 40 34 19-Jul-16 A 11-Jan-17 27-Jul-17 240 03-Aug-16 A Tilt Monitoring Tile Plates 27-Jul-17 K-IM-TMT-1000 Tilt Monitoring Tile Plates near PWCL 240 03-Aug-16 A Section 1A of the Works -Construction of Supporting Underground Structure (Alternative Design) 117 15-Oct-16 A 26-Apr-17 78 15-Nov-16 A 07-Mar-17 SUS and Ventilation Adits from CH6+150 to CH6+220 in Zone 1 **Construction of Socketed H-Pile** 09-Dec-16 27-Jan-17 K-1A-SV1-3400 Trimming pilehead at cut-off level 40 40 09-Dec-16 27-Jan-17 30-Dec-16 **Pumping Test** 16-Dec-16 ■ Stage 2 - Installation of dewatering well control in Zone K-1A-SV1-4210 Stage 2 - Installation of dewatering well control in Zone 1 4 4 16-Dec-16 20-Dec-16 Stage 2 - Pumping test for excavation in Zone K-1A-SV1-4220 Stage 2 - Pumping test for excavation in Zone 1 30-Dec-16 7 21-Dec-16 8 18-Nov-16 A 08-Dec-16 **Excavation and ELS Construction** Excavation and ELS(S5) to -11.85mPD (CH6+150 to CH6+185) K-1A-SV1-5450 Excavation and ELS(S5) to -11.85mPD (CH6+150 to CH6+185) 17 2 18-Nov-16 A 01-Dec-16 ■ Excavation to formation -13.30mPD (CH6+150 to CH6+185) K-1A-SV1-5550 Excavation to formation -13.30mPD (CH6+150 to CH6+185) 6 02-Dec-16 08-Dec-16

K-1A-SV1-8100 Removal ELS SV1A

Construction of Tunnel Box Structure

K-1A-SV1-8040 Excavation foundation level for VA2

K-1A-SV1-8060 | Setting out and waterproofing works for VA2

K-1A-SV1-8070 | Construction of base slab for VA2 (-18.0mPD)

K-1A-SV1-8090 Clearance works and cast mass concrete fill

K-1A-SV1-8050 Modify the dewatering well and cast blinding layer for VA2

K-1A-SV1-8080 Strip formwork and laying protection layer / washing C.J.

SUS Bay 1 (Ch6150-Ch6167.5)



3 MRP Dec 2016 - Feb 2017

78 15-Nov-16 A

70 09-Dec-16

3

5

5

2

2

2

09-Dec-16

19-Dec-16

22-Dec-16

30-Dec-16

06-Jan-17

09-Jan-17

4 11-Jan-17

07-Mar-17

07-Mar-17

17-Dec-16

21-Dec-16

29-Dec-16

05-Jan-17

07-Jan-17

10-Jan-17

14-Jan-17

Project ID :12 3MPR Dec - Feb 17 Layout : KL201403 WP3 3MRP Page 3 of 7

Excavation foundation level for VA2

Modify the dewatering well and cast blinding layer for VA2

Setting out and waterproofing works for VA2

Construction of base slab for VA2 (-18.0mPD)

Removal ELS SV1A

■ Strip formwork and laying protection layer / washing C.J

■ Clearance works and cast mass concrete fill

3 Months Rolling Programme					
Date	Revision	Checked	Approved		
30-Nov-16	3MPR Dec 16 - Feb 17				



KL/2014/03 Kai Tak Development - Stage 3 Infrastructure Works for Developments at the Southern Part of the Former Runway



Hyder - Meinhardt JV stivity ID Activity Name	Orig Rem Start	Finish	Ember December January February March
	Dur Dur		17 18 19 20 21 13 20 27 04 11 18 25 01 08 15 22 29 05 12 19 26 05
K-1A-SV1-8110 Formwork erection for No-Fine conc. (external wall)	4 4 16-Jan-17	19-Jan-17	Formwork erection for No-Fine conc. (external wall)
K-1A-SV1-8120 Cast blinding layer and waterproofing laying (VA1 and VA3)	4 4 20-Jan-17	24-Jan-17	Cast blinding layer and waterproofing laying (VA
K-1A-SV1-8130 Scaffold erection for VA2 base slab construction	4 4 20-Jan-17	24-Jan-17	Scaffold erection for VA2 base slab construction
K-1A-SV1-8140 Construct of base slab VA1 and VA3 (-13.9 mPD)	6 6 25-Jan-17	03-Feb-17	Construct of base slab VA1 and VA3
K-1A-SV1-8150 Strip formwork and laying protection layer / washing C.J.	3 3 04-Feb-17	07-Feb-17	Strip formwork and laying prote
K-1A-SV1-8160 Cast mass concrete between VA1 and VA3	5 5 08-Feb-17	13-Feb-17	Cast mass concrete betw
K-1A-SV1-8170 Removal ELS S5	4 4 14-Feb-17	17-Feb-17	Removal ELS S5
K-1A-SV1-8180 Make good the D wall surface and waterproofing works	5 5 18-Feb-17	23-Feb-17	Make good to
K-1A-SV1-8190 Construction of wall struct for VA1 and VA3	10 10 24-Feb-17	07-Mar-17	
Sheet pile installation and Excavation works to VA2 formation level	44 50 15-Nov-16 A	02-Feb-17	
K-1A-SV1-8430 Sheetpile install to required level for Zone 1	15 14 15-Nov-16 A	15-Dec-16	Sheetpile install to required level for Zone 1
K-1A-SV1-8440 Pump well installation	5 5 16-Dec-16	21-Dec-16	Pump well installation
K-1A-SV1-8450 Pumping test	10 10 22-Dec-16	05-Jan-17	Pumping test
K-1A-SV1-8460 ELS erection for SV1	4 4 31-Dec-16	05-Jan-17	ELS erection for SV1
K-1A-SV1-8470 Excavation to SV2 erection	8 8 06-Jan-17	14-Jan-17	Excavation to SV2 erection
K-1A-SV1-8480 ELS erection for SV2	5 5 16-Jan-17	20-Jan-17	ELS erection for SV2
K-1A-SV1-8490 Excavation to VA2 formation level	8 8 21-Jan-17	02-Feb-17	Excavation to VA2 formation level
SUS Bay 4 (Ch6202.5-Ch6220)	60 60 16-Dec-16	02-Mar-17	
K-1A-SV1-8500 Excavation for filling sheetpile	8 8 16-Dec-16	24-Dec-16	Excavation for filling sheetpile
K-1A-SV1-8510 Compact the soil surface and cast temporary blinding layer	4 4 28-Dec-16	31-Dec-16	Compact the soil surface and cast temporary blinding layer
K-1A-SV1-8520 Scaffold erection for temporary support of base slab construction	5 5 03-Jan-17	07-Jan-17	Scaffold erection for temporary support of base slab construction
K-1A-SV1-8530 Formwork erection and waterproofing works	4 4 09-Jan-17	12-Jan-17	Formwork erection and waterproofing works
K-1A-SV1-8540 Cast blinding layer and modifyaction the pile head	4 4 31-Dec-16	05-Jan-17	Cast blinding layer and modifyaction the pile head
K-1A-SV1-8550 Construction of base slab	8 8 13-Jan-17	21-Jan-17	Construction of base slab
K-1A-SV1-8560 Removal ELS S3	4 4 23-Jan-17	26-Jan-17	Removal ELS S3
K-1A-SV1-8570 Make good the D wall surface and waterproofing works	4 4 27-Jan-17	03-Feb-17	Make good the D wall surface and w
K-1A-SV1-8580 Construct of side wall structure (external wall)	10 10 04-Feb-17	15-Feb-17	Construct of side wall
K-1A-SV1-8590 Construct of side wan structure (external wan) K-1A-SV1-8590 Erection scaffold and install re-prop struct inside W/B and E/B	8 8 16-Feb-17	24-Feb-17	Frection sc
K-1A-SV1-8600 Removal ELS S2	5 5 25-Feb-17	02-Mar-17	Ren
SUS Bay 3 (Ch6185-Ch6202.5)	52 52 28-Dec-16	02-Mar-17	
K-1A-SV1-8660 Excavation for filling sheetpile	3 3 28-Dec-16	30-Dec-16	Excavation for filling sheetpile
			Compact the soil surface and cast temporary blinding layer
K-1A-SVI-8670 Compact the soil surface and cast temporary blinding layer	1 1 31-Dec-16	31-Dec-16	Scaffold erection for temporary support of base slab construction
K-1A-SVI-8680 Scaffold erection for temporary support of base slab construction	3 3 03-Jan-17	05-Jan-17	Formwork erection and waterproofing works
K-1A-SV1-8690 Formwork erection and waterproofing works	1 1 06-Jan-17	06-Jan-17	Cast blinding layer and modifyaction the pile head
K-1A-SV1-8700 Cast blinding layer and modifyaction the pile head	3 3 07-Jan-17	10-Jan-17	Cast blinding layer and modifyaction the pile head Construction of base slab
K-1A-SV1-8710 Construction of base slab	7 7 23-Jan-17	02-Feb-17	:
K-1A-SV1-8720 Removal ELS S3	3 3 03-Feb-17	06-Feb-17	Removal ELS S3
K-1A-SV1-8730 Make good the D wall surface and waterproofing works	3 3 07-Feb-17	09-Feb-17	■ Make good the D wall surface





3 MRP Dec 2016 - Feb 2017

Project ID :12 3MPR Dec - Feb 17 Layout : KL201403 WP3 3MRP Page 4 of 7

3 Months Rolling Programme					
Date	Revision	Checked	Approved		
30-Nov-16	3MPR Dec 16 - Feb 17				

KL/2014/03 Kai Tak Development - Stage 3 Infrastructure Works for Developments at the Southern Part of the Former Runway Hyder / MEINHARDT CEDD K-1A-SV1-8740 | Construct of side wall construction (external wall) 10-Feb-17 18-Feb-17 K-1A-SV1-8750 | Erection scaffold and install re-prop struct inside W/B and E/B 6 20-Feb-17 25-Feb-17 K-1A-SV1-8760 Removal ELS S2 27-Feb-17 02-Mar-17 SUS Bay 2 (Ch6167.5-Ch6185) 22 22 03-Feb-17 28-Feb-17 K-1A-SV1-8820 Cast blinding layer for VA2 2 03-Feb-17 04-Feb-17 5 K-1A-SV1-8830 Waterproofing works at VA2 08-Feb-17 13-Feb-17 K-1A-SV1-8840 Construction of base slab for VA2 15-Feb-17 23-Feb-17 4 4 24-Feb-17 28-Feb-17 K-1A-SV1-8850 | Cast mass conc. fill 129 100 17-Oct-16 A 01-Apr-17 SUS and Ventilation Adits from CH6+220 to CH6+291 in Zone 2 12 17-Oct-16 A 13-Dec-16 **Construction of Socketed H-Pile** Installation of socketted H-piles (CH6+265 to CH6+291) K-1A-SV2-3201 Installation of socketted H-piles (CH6+265 to CH6+291) 30 12 17-Oct-16 A 13-Dec-16 27-Feb-17 01-Apr-17 W/B Construction of D-Wall in TTA Stage 1A K-1A-SV2-5000 Construction of guide wall 30 30 27-Feb-17 01-Apr-17 117 15-Oct-16 A 26-Apr-17 SUS Structure from CH6+291 to 6+467 in Zone 3 E/B Construction of D-Wall 09-Dec-16 07-Mar-17 Construction of D-wall eastbound(CH6+344 to CH6+405) EM28 K-1A-SV3-2310 Construction of D-wall eastbound(CH6+344 to CH6+405) EM28 09-Dec-16 20-Dec-16 10 10 K-1A-SV3-2355 Construction of D-wall eastbound(CH6+405 to CH6+467) EH17 12 12 19-Dec-16 04-Jan-17 K-1A-SV3-2400 Testing of D-wall (Sonic test and IC) 30 11-Feb-17 30 05-Jan-17 29-Dec-16 K-1A-SV3-2500 Toe grouting works 55 55 07-Mar-17 10-Feb-17 03-Apr-17 **Construction of Socketed H-Pile** K-1A-SV3-3008 Installation of socketted H-piles (CH6+320 to CH6+380) 45 45 10-Feb-17 03-Apr-17

 Cast blinding layer for VA2 Waterproofing works at Construction of D-wall eastbound(CH6+405 to CH6+467) EH17 ■ Testing of D-wall (Sonic tes W/B Construction of D-Wall in TTA Stage 1A 15-Oct-16 A 26-Apr-17 Construction of guide wall K-1A-SV3-4000 Construction of guide wall 45 25 15-Oct-16 A 30-Dec-16 Construction of D-wall westbound (CH6+344 to CH6+405) WM32 K-1A-SV3-4010 | Construction of D-wall westbound (CH6+344 to CH6+405) WM32 10 2 23-Nov-16 A 01-Dec-16 Construction of D-wall westbound (CH6+405 to CH6+467) WM26 10 K-1A-SV3-4030 | Construction of D-wall westbound (CH6+405 to CH6+467) WM26 4 16-Nov-16 A 03-Dec-16 Construction of D-wall westbound (CH6+291 to CH6+344) WH39 12 06-Dec-16 K-1A-SV3-4040 | Construction of D-wall westbound (CH6+291 to CH6+344) WH39 6 14-Nov-16 A Construction of D-wall westbound (CH6+344 to CH6+405) WH29 12 K-1A-SV3-4050 Construction of D-wall westbound (CH6+344 to CH6+405) WH29 8 25-Nov-16 A 08-Dec-16 Construction of D-wall westbound (CH6+405 to CH6+467) WH21 K-1A-SV3-4060 Construction of D-wall westbound (CH6+405 to CH6+467) WH21 12 12 29-Nov-16 A 13-Dec-16 Construction of D-wall westbound (CH6+291 to CH6+344) WH44 K-1A-SV3-4070 Construction of D-wall westbound (CH6+291 to CH6+344) WH44 12 12 03-Dec-16 16-Dec-16 Construction of D-wall westbound (CH6+344 to CH6+405) WM36 K-1A-SV3-4080 Construction of D-wall westbound (CH6+344 to CH6+405) WM36 03-Dec-16 14-Dec-16 10 Construction of D-wall westbound (CH6+405 to CH6+467) WH25 Construction of D-wall westbound (CH6+405 to CH6+467) WH25 12 13-Dec-16 28-Dec-16 Construction of D-wall westbound (CH6+405 to CH6+467) WH19 K-1A-SV3-4100 | Construction of D-wall westbound (CH6+405 to CH6+467) WH19 12 12 16-Dec-16 31-Dec-16 Construction of D-wall westbound (CH6+344 to CH6+405) WH33 K-1A-SV3-4110 Construction of D-wall westbound (CH6+344 to CH6+405) WH33 12 12 19-Dec-16 04-Jan-17 Construction of D-wall westbound (CH6+405 to CH6+467) WM20 K-1A-SV3-4120 | Construction of D-wall westbound (CH6+405 to CH6+467) WM20 10 10 22-Dec-16 05-Jan-17 Construction of D-wall westbound (CH6+405 to CH6+467) WM24 K-1A-SV3-4130 | Construction of D-wall westbound (CH6+405 to CH6+467) WM24 10 07-Jan-17 10 24-Dec-16 Construction of D-wall westbound (CH6+344 to CH6+405) WM3 K-1A-SV3-4140 | Construction of D-wall westbound (CH6+344 to CH6+405) WM38 10 10 29-Dec-16 10-Jan-17 Construction of D-wall westbound (CH6+405 to CH6+467 K-1A-SV3-4150 Construction of D-wall westbound (CH6+405 to CH6+467) WH28 12 03-Jan-17 16-Jan-17 12 Construction of D-wall westbound (CH6+291 to CH6+344 K-1A-SV3-4160 Construction of D-wall westbound (CH6+291 to CH6+344) WM47 10 05-Jan-17 16-Jan-17





3 MRP Dec 2016 - Feb 2017 Page 5 of 7

Project ID:12 3MPR Dec - Feb 17 Layout: KL201403 WP3 3MRP Page 5 of 7

3 Months Rolling Programme					
Date	Revision	Checked	Approved		
30-Nov-16	3MPR Dec 16 - Feb 17				



KL/2014/03 Kai Tak Development - Stage 3 Infrastructure Works for Developments at the Southern Part of the Former Runway



Hyder - Mein				Orig Rom		t Finish ember	hmhar	December			-	九龍拓展處 Kowloon Development Office			
tivity ID	Activity Name		Orig Dur	Rem Dur	Start	Finish	ember 17		December 18			January 19		ebruary 20	March 21
K-1A-SV3-4170	Construction of D-	wall westbound (CH6+344 to CH6+405) WM34	10	10	07-Jan-17	18-Jan-17	13 20	27 04	11 18	25	01 08	15 22 Construc	ion of D-wall westb	12 19 ound (CH6+344	26 05 4 to CH6+4
		wall westbound (CH6+291 to CH6+344) WM43	10	10		21-Jan-17					<u> </u>	Cons	ruction of D-wall w	estbound (CH6+	+291 to CH
		wall westbound (CH6+291 to CH6+344) WH40	12	12		26-Jan-17							Construction of D-v	vall westbound ((CH6+291
		wall westbound (CH6+344 to CH6+405) WH37	12	12		01-Feb-17					!		Construction		
		wall westbound (CH6+291 to CH6+344) WH42	12	12		04-Feb-17					<u>.</u>		Construc	tion of D-wall w	westbound (
K-1A-SV3-4220		wall westbound (CH6+291 to CH6+344) WM45	10	10		06-Feb-17					; ;		Constr	ruction of D-wal	ll westboun
K-1A-SV3-4230		wall westbound (CH6+291 to CH6+344) WM39A	10	10		09-Feb-17					; ;		Co	nstruction of D-v	wall westb
		wall westbound (CH6+291 to CH6+344) WM41	10	10		11-Feb-17								Construction of I	D-wall we
K-1A-SV3-4250		wall westbound (CH6+291 to CH6+344) WH46	12	12		17-Feb-17					; 			Construct	tion of D-v
K-1A-SV3-4270	Testing of D-wall (30	30		28-Mar-17					; ; ;				
K-1A-SV3-4280	Toe grouting works	<u> </u>	56	56		26-Apr-17					; 				
		nporary cut-off wall at CH6+291	44	44		10-Feb-17	<u> </u>				<u>}</u>			Construction of te	emporary c
		aporary cut-off wall at CH6+467	61	61	27-Jan-17	12-Apr-17					: :				
Pumping Test	Construction of ten	polary car on wan at Ciro 1107	80	80		12-Apr-17					; ; ;				
	Installation of dewa	atering well, observation well and recharging well in Zone 3	80	80		12-Apr-17									
	ELS Constructio		94	94		21-Apr-17									
		TTA scheme for alternative access road to HKCH at Zone 3	12	12		07-Jan-17					Imp	lementation og TT	A scheme for alterna	tive access road	d to HKC
		apprary vehicular access at CH6+325	42	42		21-Apr-17									
		o 6+568 in Zone 4	85		25-Nov-16 A	10-Mar-17					· · ·				
	Socketed H-Pile	0 0±508 III Z0IIe 4	32		25-Nov-16 A	20-Dec-16					; ; ;				
		etted H-piles(CH6+550 to CH6+565)	32		25-Nov-16 A	20-Dec-16			In	stallation	of socketted F	I-piles(CH6+550	o CH6+565)		
E/B Constructio		etted 11-piles(C110+350-to C110+303)	66	66		03-Mar-17									
		do well (CHC 555 to CHC 560)	5			15-Dec-16			Construc	ction of g	ide wall (CH	6+555 to CH6+56	<u></u>		
		de wall (CH6+555 to CH6+560)		5				-		U	`				C
		de wall (CH6+467 to CH6+555)	45	45		03-Mar-17						Construe	tion of D-wall eastb	ound(CH6+555)	
		wall eastbound(CH6+555 to CH6+560)	12	12		18-Jan-17						Construc			
		Wall in TTA Stage 1A	77		29-Nov-16 A	10-Mar-17			onstruction of	mida wa	II (CH6+555)	° CA(+250)			
	_	de wall (CH6+555 to CH6+560)	5	5		09-Dec-16				_	: `	,	Construction		(CHC 1463
K-1A-SV4-4000		de wall (CH6+467 to CH6+555)	50		29-Nov-16 A	02-Feb-17					; ; ;		iversion of 132kV (
		V CLP cable across SUS at CH6+560 by CLP	0	0		24-Jan-17					; ; ;		iversion of 132kV C		
K-1A-SV4-4050	Construction of gui		30	30		03-Mar-17					} }				C
K-1A-SV4-4300		wall westbound (CH6+555 to CH6+560)	12	12		06-Jan-17					Cons	ruction of D-wall	westbound (CH6+5:	55 to CH6+560))
K-1A-SV4-4700	Construction of D-	wall (CH6+560 to CH6+568) & end wall at CH6+568 SH06	12	12	15-Feb-17	28-Feb-17					: : :				Const
K-1A-SV4-4702	Construction of D-	wall (CH6+560 to CH6+568) & end wall at CH6+568 SH03	12	12	18-Feb-17	03-Mar-17					1				C
K-1A-SV4-4703	Construction of D-	wall (CH6+560 to CH6+568) & end wall at CH6+568 EH01	12	12	22-Feb-17	07-Mar-17					1				
K-1A-SV4-4704	Construction of D-	wall (CH6+560 to CH6+568) & end wall at CH6+568 SH07	12	12	25-Feb-17	10-Mar-17					,				
Section 3 of the	Works- Constru	ction of District Cooling System (Subject to Excision)	212	113	23-Aug-16 A	22-Mar-17					,				
Preparation Wo	orks		149	50	23-Aug-16 A	18-Jan-17		1			; ; ; ;				•••••
K-03-DCS-0820	Resubmit setting or	at and profile of the DCS pipeline	30	20	23-Aug-16 A	19-Dec-16			Res	submit set	ting out and p	ofile of the DCS	ineline		





3 MRP Dec 2016 - Feb 2017

Project ID :12 3MPR Dec - Feb 17 Layout : KL201403 WP3 3MRP Page 6 of 7

3 Months Rolling Programme							
Date	Revision	Checked	Approved				
30-Nov-16	3MPR Dec 16 - Feb 17						

土木工程拓展署 Civil Engineering and Development Department Hyder MEINHARDT KL/2014/03 Kai Tak Development - Stage 3 Infrastructure Works for Developments at the Southern Part of the Former Runway CEDD Orig Dur Dur 18 25 01 08 15 22 29 05 30 20-Dec-16 18-Jan-17 K-03-DCS-0830 Engineer's review and approval 30 91 10-Sep-16 A 22-Mar-17 **Construction of District Cooling System** 120 91 10-Sep-16 A 22-Mar-17 **Construction of DCS Works at Zone 1** Construction of DSC Washout Pit (CHR5-000) K-03-DCS-1050 Construction of DSC Washout Pit (CHR5-000) 30 18 10-Sep-16 A 20-Dec-16 ■ Installation of sheetpile K-03-DCS-1100 Installation of sheetpile 21-Dec-16 04-Jan-17 Excavation and ELS works K-03-DCS-1150 | Excavation and ELS works 14 05-Jan-17 20-Jan-17 K-03-DCS-1200 Laying chilled water pipes from CHR5-000 to CHR5-024 14 14 21-Jan-17 09-Feb-17 K-03-DCS-1300 Backfilling at Zone 1 (CHR5-000 to CHR5-024) 35 35 10-Feb-17 22-Mar-17 25 19-Dec-16 19-Jan-17 Section 4B of the Works- Construction of Subway B (Subject to Excision) 19-Jan-17 25 19-Dec-16 Bay 1 & 2 K-4B-BAY-2450 Backfilling (Bay 1 and Bay 2) 25 25 19-Dec-16 19-Jan-17 90 30-Nov-16 27-Feb-17 Section 5 of the Works-Completion of All Landscape Softworks Procurement of plant species 90 30-Nov-16 27-Feb-17 916 04-Jan-16 A 03-Jun-19 **Section 7 of the Works-Preservation and Protection of Existing Trees**

916 04-Jan-16 A

0

0 06-Jan-17

03-Jun-19 06-Jan-17

06-Jan-17



K-07-001-1000

Sections Completion Date

Section 7 of the Works-Preservation and Protection of Existing Trees

K-PK-SCC-2100 Completion of Section 2-Demolition of Radar Tower and Guard House



Page 7 of 7

3 Months Rolling Programme							
Date	Revision	Checked	Approved				
30-Nov-16	3MPR Dec 16 - Feb 17						

◆ Completion of Section 2-Demolition of Radar Tower and Guard House

Room 723 & 725, 7/F, Block B, Profit Industrial Building, 1-15 Kwai Fung Crescent, Kwai Fong, Hong Kong.. : (852)-24508238 : (852)-24508032 : mcl@fugro.com.hk Tel Email



Appendix B

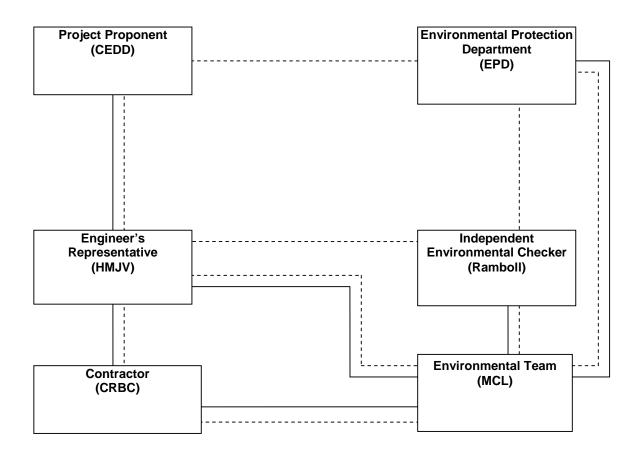
Project Organization Chart


The copyright of this document is owned by MateriaLab Consultants Ltd. It may not be reproduced except with prior written approval from the Company.

Room 723 & 725, 7/F, Block B, Profit Industrial Building,

Tel : (852)-24508238 1-15 Kwai Fung Crescent, Kwai Fong, Fax : (852)-24508032 Hong Kong.. Email : mcl@fugro.com.hk







Room 723 & 725, 7/F, Block B,

Profit Industrial Building, 1-15 Kwai Fung Crescent, Kwai Fong, Hong Kong.. : (852)-24508238 : (852)-24508032 Tel Fax Email : mcl@fugro.com.hk



Appendix C

Action and Limit Levels for Air Quality and Noise

Room 723 & 725, 7/F, Block B, Profit Industrial Building,

Tel : (852)-24508238 1-15 Kwai Fung Crescent, Kwai Fong, Fax : (852)-24508032 Hong Kong.. Email : mcl@fugro.com.hk



Action and Limit Levels for 24-hr TSP and 1-hr TSP

Parameter	Monitoring Station	Action Level (μg/m³)	Limit Level (µg/ m³)
24-hr TSP	KTD1a	177	
24-η 15Ρ (μg/m³)	KTD2a	157	260
(µg/111)	KER1b	172	
*1 br TCD	KTD1a	285	
*1-hr TSP (µg/m³)	KTD2a	279	500
(µg/III)	KER1b	295	

Note:

Action and Limit Levels for Construction Noise, Leq (30min), dB(A)

Time Period	Location	Action	Limit
0700-1900 hrs on normal weekdays	KTD1a KTD2a KER1b	When one documented complaint is received	75 dB(A)

¹⁻hr TSP monitoring should be required in case of complaints.

Room 723 & 725, 7/F, Block B, Profit Industrial Building, 1-15 Kwai Fung Crescent, Kwai Fong, Hong Kong.. : (852)-24508238 : (852)-24508032 Fax Email: mcl@fugro.com.hk



Appendix D

Calibration Certificates of Monitoring Equipment



TISCH ENVIRONMENTAL, INC. 145 SOUTH MIAMI AVE VILLAGE OF CLEVES, OH 45002 513.467.9000 877.263.7610 TOLL FREE 513.467.9009 FAX

ORIFICE TRANSFER STANDARD CERTIFICATION WORKSHEET TE-5025A

Date - Ja Operator		Rootsmeter Orifice I.I	- /	438320 2456	Ta (K) - Pa (mm) -	292 748.03
PLATE OR Run #	VOLUME START (m3) NA NA	VOLUME STOP (m3) NA	DIFF VOLUME (m3) 1.00	DIFF TIME (min) 1.4420 1.0220 0.9130	METER DIFF Hg (mm) 3.2 6.4	ORFICE DIFF H2O (in.) 2.00 4.00 5.00
3 4 5	NA NA NA	NA NA NA	1.00 1.00 1.00	0.8670	8.8 12.7	5.50

DATA TABULATION

(x axis) Ostd	(y axis)		Va	(x axis) Qa	(y axis)
0.6936 0.9745 1.0885 1.1449 1.3771	1.4174 2.0045 2.2411 2.3504 2.8347		0.9957 0.9915 0.9893 0.9882 0.9830	0.6905 0.9701 1.0836 1.1398 1.3710	0.8836 1.2496 1.3971 1.4653 1.7672
pe (m) = (b) = ent (r) =	2.07173 -0.01761 0.99996) O N	intercep coeffici	t (b) = ent (r) =	1.29728 -0.01098 0.99996
	Qstd 0.6936 0.9745 1.0885 1.1449 1.3771 De (m) = (b) = ent (r) =	Qstd 0.6936	Qstd 0.6936	Qstd Va 0.6936 1.4174 0.9957 0.9745 2.0045 0.9915 1.0885 2.2411 0.9893 1.1449 2.3504 0.9882 1.3771 2.8347 0.9830 De (m) = 2.07173 Qa slop interceptoent (r) = 0.99996	Qstd 0.6936 0.9745 1.0885 2.2411 0.9893 1.0836 1.1449 2.3504 0.9882 1.3771 2.8347 Qa 0.9957 0.6905 0.9915 0.9701 0.9893 1.0836 0.9882 1.1398 0.9830 1.3710 Qa slope (m) = 2.07173 che (m) = 2.07173 che (m) = 0.99996 Qa slope (m) = coefficient (r) = coefficient

CALCULATIONS

Vstd = Diff. Vol[(Pa-Diff. Hg)/760](298/Ta)
Qstd = Vstd/Time

Va = Diff Vol [(Pa-Diff Hg)/Pa] Qa = Va/Time

For subsequent flow rate calculations:

Qstd = $1/m\{[SQRT(H2O(Pa/760)(298/Ta))] - b\}$ Qa = $1/m\{[SQRT H2O(Ta/Pa)] - b\}$

Room 723 & 725, 7/F, Block B. Profit Industrial Building,

1-15 Kwai Fung Crescent, Kwai Fong,

Hong Kong.

: (852)-24508238 Tel (852)-24508032 **Email** : mcl@fugro.com.hk



TSP SAMPLER CALIBRATION CALCULATION SPREADSHEET

Project: Environmantal Monitoring Works For Contract No. KLN/2015/07

Location: KER1b

Brand:

Tisch

Model:

TE-5170

S/N: 3482

Date of Calibration: 16-Nov-16 Next Calibration Date: 15-Feb-17

Technician: Jimmy Lui

CONDITIONS

Sea Level Pressure (hPa):

1017.2

Corrected Pressure (mm Hg):

763

Temperature (°C):

25

Temperature (K):

298

CALIBRATION ORIFICE

Make: Model: Tisch

TE-5025A

Qstd Slope: **Qstd Intercept:** 2.07173

Calibration Date:

14-Jan-16

Expiry Date:

-0.01761

S/N:

2456

14-Jan-17

CALIBRATIO

Dieta No	H2O (L)	H2O (R)	H2O	Qstd	I	IC	LINEAR	
Plate No.	(in)	(in)	(in)	(m³/min)	(chart)	(corrected)	REGRESSION	
18	12.20	1.90	10.300	1.561	59.00	59.12	Slope = 32.3615	
13	11.50	2.10	9.400	1.491	56.00	56.11	Intercept = 8.3422	
10	10.30	3.80	6.500	1.242	49.00	49.10	Corr. coeff.: 0.9987	
7	8.80	4.60	4.200	1.000	40.00	40.08		
5	7.90	5.10	2.800	0.818	35.00	35.07		

Calculations:

Qstd = 1/m[Sqrt(H2O(Pa/Pstd)(Tstd/Ta))-b]

IC = I[Sqrt(Pa/Pstd)(Tstd/Ta)]

Qstd = standard flow rate

IC = corrected chart response

I = actual chart response

m = calibrator Qstd slope

b = calibrator Qstd intercept

Ta = actual temperature during calibration (deg K)

Pa = actual pressure during calibration (mm Hg)

Tstd = 298 deg K

Pstd = 760 mm Hg

For subsequent calculation of sampler flow:

1/m((I)[Sqrt(298/Tav)(Pav/760)]-b)

m = sampler slope

b = sampler intercept

I = chart response

Tav = daily average temperature

Pav = daily average pressure

FLOW RATE CHART 70.00 60.00 50.00 Actual Chart Response (IC) 40.00 30.00 20.00 10.00 0.00 0.000 2.000 0.500 1.000 1.500 Standard Flow Rate (m3/min)

CHOI KAM HO **Project Consultant**

16th November, 2016 Report Date:

Room 723 & 725, 7/F, Block B,

Profit Industrial Building, 1-15 Kwai Fung Crescent, Kwai Fong,

Hong Kong.

: (852)-24508238 Tel Fax

: (852)-24508032 : mcl@fugro.com.hk



TSP SAMPLER CALIBRATION CALCULATION SPREADSHEET

Project: Environmantal Monitoring Works For Contract No. KLN/2015/07

Date of Calibration: 12-Oct-16

Next Calibration Date: 11-Jan-17 Technician: Jimmy Lui

Brand:

Tisch

Model:

Location: KTD2a

TE-5170

S/N:

3838

CONDITIONS

Sea Level Pressure (hPa):

1012.5

Corrected Pressure (mm Hg):

759

Temperature (°C):

25

Temperature (K):

298

CALIBRATION ORIFICE

Make:

Tisch

Qstd Slope:

2.07173

Model: Calibration Date: TE-5025A 14-Jan-16

Qstd Intercept:

-0.01761

Expiry Date:

S/N:

2456

14-Jan-17

	CALIBRATIONS								
Plate No.	H2O (L)	H2O (R)	H2O	Qstd	I	IC		LINEAR	
Flate No.	(in)	(in)	(in)	(m ³ /min)	(chart)	(corrected)	R	EGRESSION	
18	11.30	-2.90	14.200	1.826	57.00	56.96	Slope =	27.2421	
13	9.70	-1.30	11.000	1.608	52.00	51.97	Intercept =	7.2807	
10	8.70	-0.30	9.000	1.456	46.00	45.97	Corr. coeff.:	0.9979	
7	6.90	1.50	5.400	1.129	38.00	37.97			
5	5.90	2.50	3.400	0.898	32.00	31.98			

Calculations:

Qstd = 1/m[Sqrt(H2O(Pa/Pstd)(Tstd/Ta))-b]

IC = I[Sqrt(Pa/Pstd)(Tstd/Ta)]

Qstd = standard flow rate

IC = corrected chart response

I = actual chart response

m = calibrator Qstd slope

b = calibrator Qstd intercept

Ta = actual temperature during calibration (deg K)

Pa = actual pressure during calibration (mm Hg)

Tstd = 298 deg K

Pstd = 760 mm Hg

For subsequent calculation of sampler flow:

1/m((I)[Sqrt(298/Tav)(Pav/760)]-b)

m = sampler slope

b = sampler intercept

= chart response

Tav = daily average temperature

Pav = daily average pressure

FLOW RATE CHART 60.00 50.00 Actual Chart Response (IC) 40.00 30.00 20.00 10.00 0.00 0.000 0.500 1.000 1.500 2.000 Standard Flow Rate (m3/min)

CHOI KAM HO Project Consultant Report Date:

12th October, 2016

Room 723 & 725, 7/F, Block B, Profit Industrial Building,

1-15 Kwai Fung Crescent, Kwai Fong, Hong Kong.

: (852)-24508238 : (852)-24508032 Fax : mcl@fugro.com.hk



TSP SAMPLER CALIBRATION CALCULATION SPREADSHEET

Project: Environmantal Monitoring Works For Contract No. KLN/2015/07

Date of Calibration: 12-Oct-16

Location: KTD1a

Next Calibration Date: 11-Jan-17

Brand:

Tisch

Model:

TE-5170

4037

Technician: Jimmy Lui

CONDITIONS

Sea Level Pressure (hPa):

1012.5

Corrected Pressure (mm Hg):

759

Temperature (°C):

25

Temperature (K):

298

CALIBRATION ORIFICE

Make:

Tisch

S/N:

Qstd Slope:

2.07173

Model:

TE-5025A

Qstd Intercept:

-0.01761

Calibration Date: S/N:

14-Jan-16

Expiry Date:

14-Jan-17

2456

CALIDDATIONS

	CALIBRATIONS								
Plate No.	H2O (L)	H2O (R)	H2O	Qstd	1	IC		LINEAR	
Flate No.	(in)	(in)	(in)	(m³/min)	(chart)	(corrected)	F	REGRESSION	
18	11.00	-2.40	13.400	1.774	59.00	58.96	Slope =	30.9648	
13	9.50	-0.90	10.400	1.564	52.00	51.97	Intercept =	3.3615	
10	8.80	-0.20	9.000	1.456	47.00	46.97	Corr. coeff.:	0.9968	
7	6.90	1.80	5.100	1.098	38.00	37.97			
5	6.10	2.50	3.600	0.924	32.00	31.98			

Calculations:

Qstd = 1/m[Sqrt(H2O(Pa/Pstd)(Tstd/Ta))-b]

IC = I[Sqrt(Pa/Pstd)(Tstd/Ta)]

Qstd = standard flow rate

IC = corrected chart response

I = actual chart response

m = calibrator Qstd slope

b = calibrator Qstd intercept

Ta = actual temperature during calibration (deg K)

Pa = actual pressure during calibration (mm Hg)

Tstd = 298 deg K

Pstd = 760 mm Ha

For subsequent calculation of sampler flow:

1/m((I)[Sqrt(298/Tav)(Pav/760)]-b)

m = sampler slope

b = sampler intercept

I = chart response

Tav = daily average temperature

Pav = daily average pressure

FLOW RATE CHART 70.00 60.00 50.00 Actual Chart Response (IC) 40.00 30.00 20.00 10.00 0.00 0.000 0.500 1.000 1.500 2.000 Standard Flow Rate (m3/min)

CHOI KAM HO Project Consultant Report Date:

12th October, 2016

Fugro Development Centre, 5 Lok Yi Street, Tai Lam, Tuen Mun, N.T., Hong Kong.

Tel : +852 2450 8233 Fax : +852 2450 6138 E-mail: matlab@fugro.com Website: www.materialab.com



Report No.: 161966CA161195

Page 1 of 1

CALIBRATION CERTIFICATE OF ANEMOMETER

Client Supplied Information

Client: Materialab Consultants Ltd.

Room 723 & 725, 7/F., Block B Profit Industrial Building, 1-15 Kwai Fung Crescent, Kwai Chung, N.T. Address:

Project: Calibration Services

Details of Unit Under Test, UUT

Description

Anemometer

Manufacturer:

Smart Sensor

Model No.

AR816+

Equipment ID.:

MC-A-001

Next Calibration Date:

05-Jun-2017

Laboratory Information

Details of Reference Equipment -

Description

Reference Anemometer

Equipment ID.:

R-101-4

Date of Calibration

06-Jun-2016

Ambient Temperature

21 °C

Calibration Location :

Calibration Laboratory of MateriaLab

Method Used: By direct Comparison

Calibration Results:

Reference Reading	UUT Reading	Error
(m/s)	(m/s)	(m/s)
0.00	0.0	0.00
0.99	1.0	+0.01
2.02	2.0	-0.02
5.00	5.0	0.00
9.98	9.9	-0.08

Remarks:

1. The equipment being used in this calibration is traceable to recognized National Standards.

CA-R-297 (22/07/2009)

Date: 7-6-2016 Certified by: _____ Chan Chun Wai (Manager)

** End of Report **

Fugro Development Centre, 5 Lok Yi Street, Tai Lam, Tuen Mun, N.T., Hong Kong. Tel: +852 2450 8233 Fax: +852 2450 6138 E-mail: matlab@fugro.com.hk Website: www.materialab.com.hk



Page 1 of 1

Report no.: 940891CA160442(1)

CALIBRATION CERTIFICATE OF SOUND CALIBRATOR

Client: Fugro Technical Services Ltd.

Project: Calibration Services

Client Supplied Information

Details of Unit Under Test, UUT

Description

Sound Calibrator

Manufacturer

Casella (Model no. CEL-120/1)

Serial No.

5230742

Next Calibration Date

02-Mar-2017

Specification Limit

±0.5dB

Laboratory Information

Description

Reference Sound Level Meter

Equipment ID.

R-119-1

Date of Calibration:

03-Mar-2016

Ambient Temperature: 21

21 °C

Calibration Location:

Calibration Laboratory of MateriaLab

Method Used

By direct comparison

Calibration Results:

Parameters (Setting of UUT)	Mean Value (error of measurement)	Specification Limit(dB)		
94dB	-0.1 dB	±0.5dB		
114dB	-0.3 dB	20.000		

Remarks:

- 1. The equipment used in this calibration is traceable to recognized National Standards.
- 2. The mean value is the average of four measurements.
- 3. The equipment does comply with specification limit.

Checked by:

Date: 43.001%

Certified by

Date:

07 MAR 2016

Kwok Chi Wa (Assistant Manager)

** End of Report **

Fugro Development Centre. 5 Lok Yi Street, Tai Lam, Tuen Mun, N.T., Hong Kong.

: +852 2450 8233 Fax : +852 2450 6138 E-mail: matlab@fugro.com Website: www.materialab.com



Report no.: 161966CA160797

Page 1 of 1

CALIBRATION CERTIFICATE OF SOUND CALIBRATOR

Client: MateriaLab Consultants Ltd.

Address: Room 723 & 725, 7F., Block B Profit Industrial Building, 1-15 Kwai Fung Crescent, Kwai Chung, N.T.

Project: Calibration Services

Client Supplied Information

Details of Unit Under Test, UUT

Description

Sound Calibrator

Manufacturer

Casella (Model no. CEL-120/1)

Serial No.

5230736

Next Calibration Date

20-Apr-2017

Specification Limit

±0.5dB

Laboratory Information

Description

Reference Sound Level Meter

Equipment ID. :

R-119-1

Date of Calibration:

21-Apr-2016

Ambient Temperature: 21

°C

Calibration Location:

Calibration Laboratory of MateriaLab

Method Used

By direct comparison

Calibration Results:

Parameters (Setting of UUT)	Mean of Measured value	Specification Limit(dB)
94dB	93.9 dB	±0.5dB
114dB	114.1 dB	±0.3dB

Remarks:

- 1. The equipment used in this calibration is traceable to recognized National Standards.
- 2. The mean value is the average of four measurements.
- 3. The equipment does comply with specification limit.

Date: 7 6-72-16 Certified by

Date:

2 2 APR 2016

CA-R-297 (22/07/2009)

Kwok Chi Wa (Assistant Manager)

** End of Report **



Certificate of Conformance and Calibration for

CEL-120 Acoustic Calibrator

Applicable Standards :-IEC 60942: 2003 & ANSI S1.40: 2006

CEL-120/1 Class 1

CEL-120/2 Class 2

Serial No: 4358251

Firmware: 03

Temperature: 22.0 °C Pressure: 999.5 mb %RH 55.0

Frequency = 1.00 kHz \pm 2Hz T.H.D. = $< 1\%$	Calibration Level
SPL @ 114.0dB Setting	113.99 dB
SPL @ 94.0dB Setting	93-92 dB/N.A

Engineer: - W- Durces Date: 12 MAY 2016

Company test equipment and acoustic working standards, used for conformance testing, are subject to periodic calibration, traceable to UK national standards, in accordance with the company's ISO9001 Quality System.

DECLARATION OF CONFORMITY

This certificate confirms that the instrument specified above has been produced and tested to comply with the manufacturer's published specifications and the relevant European Community CE directives.

Casella CEL (U.K.),
Regent House, Wolseley Road, Kempston, Bedford. MK42 7JY
Phone: +44 (0) 1234 844100 Fax: +44 (0) 1234 841490
E-mail: info@casellace.om
Web: www.casellameasurement.com

198032A-01



Certificate of Conformity and Calibration

Instrument Model:- CEL-633A

Serial Number 3756127 Firmware revision V129-09

Microphone Type:- CEL-251 Preamplifier Type:- CEL-495
Serial Number 1231 Serial Number 003036

Instrument Class/Type:- 1

Applicable standards:-

IEC 61672: 2002 / EN 60651 (Electroacoustics - Sound Level Meters)
IEC 60651 1979 (Sound Level Meters), ANSI S1.4: 1983 (Specifications For Sound Level Meters)

Note:- The test sequences performed in this report are in accordance with the current Sound level meter Standard - IEC61672. The combination of tests performed are considered to confirm the products electro-acoustic performance to all applicable standards including superceeded Sound Level Meter Standards - IEC60651 and IEC60804.

Test Conditions:- 25 °C Test Engineer:- Millie Duncan February 2, 2016

1010 mBar



Declaration of conformity:-

This test certificate confirms that the instrument specified above has been successfully tested to comply with the manufacturer's published specifications. Tests are performed using equipment traceable to national standards in accordance with Casella's ISO 9001:2008 quality procedures. This product is certified as being compliant to the requirements of the CE Directive.

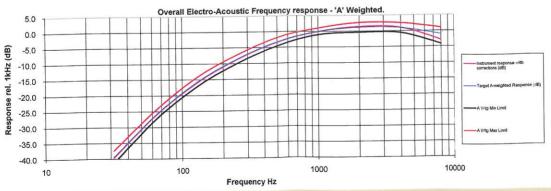
Test Summary:-

All Tests Pass Self Generated Noise Test All Tests Pass Electrical Signal Test Of Frequency Weightings All Tests Pass Frequency & Time Weightings At 1 kHz **All Tests Pass** Level Linearity On The Reference Level Range **All Tests Pass** Toneburst Response Test **All Tests Pass** C-peak Sound Levels **All Tests Pass** Overload Indication **All Tests Pass** Acoustic Tests

Combined Electro-Acoustic Frequency Response - A Weighted

Combined Electro-Acoustic Frequency Response - A Weighted (IEC 61672-3:2006)

The following A-Weighted frequency response graph shows this instruments overall frequency response based upon the application of multi-frequency pressure field calibrations. The microphones Pressure to Free field correction coefficients are applied to pressure response. Reference level taken at 1kHz.



Casella CEL Regen House, Wolseley Road, Kempston, Bedford MK42 7JY

Phone: +44(0) 1234 844100 Fax: +44(0) 1234 841490

E-mail: info@casellameasurement.com Web: www.casellameasurement.com Casella CEL, Inc. a subsidiary of IDEAL Industries, Inc. 415 Lawrence Bell Drive

415 Lawrence Bell Drive Unit 4 Buffalo, NV 14221

Toll Free. (800) 366-2966

Tel: (603) 672-0031 Fax: (603) 672-8053

E-mail: info@casellausa.com Web: www.casellausa.com



Certificate of Conformity and Calibration

Instrument Model:-

CEL-633A

Serial Number Firmware revision 3756084 V129-09

Microphone Type:-

CEL-251

Preamplifier Type:-Serial Number

CFI -495 003538

Serial Number

1257

1

Applicable standards:-

Instrument Class/Type:-

IEC 61672: 2002 / EN 60651 (Electroacoustics - Sound Level Meters)

IEC 60651 1979 (Sound Level Meters), ANSI S1.4: 1983 (Specifications For Sound Level Meters)

Note:- The test sequences performed in this report are in accordance with the current Sound level meter Standard - IEC61672. The combination of tests performed are considered to confirm the products electro-acoustic performance to all applicable standards including superceeded Sound Level Meter Standards - IEC60651 and IEC60804.

Test Conditions:-

25 °C 52 %RH

Test Engineer:-Date of Issue:-

Millie Duncan

1010 mBar

February 2, 2016

Declaration of conformity:-

This test certificate confirms that the instrument specified above has been successfully tested to comply with the manufacturer's published specifications. Tests are performed using equipment traceable to national standards in accordance with Casella's ISO 9001:2008 quality procedures. This product is certified as being compliant to the requirements of the CE Directive.

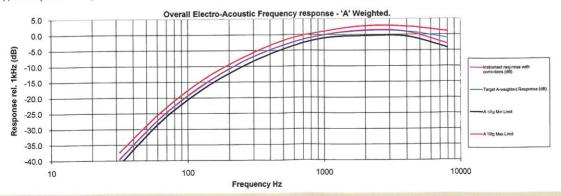
Test Summary:-

All Tests Pass Self Generated Noise Test All Tests Pass Electrical Signal Test Of Frequency Weightings All Tests Pass Frequency & Time Weightings At 1 kHz **All Tests Pass** Level Linearity On The Reference Level Range All Tests Pass Toneburst Response Test **All Tests Pass** C-peak Sound Levels **All Tests Pass** Overload Indication All Tests Pass Acoustic Tests

Combined Electro-Acoustic Frequency Response - A Weighted

Combined Electro-Acoustic Frequency Response - A Weighted (IEC 61672-3:2006)

The following A-Weighted frequency response graph shows this instruments overall frequency response based upon the application of multi-frequency pressure field calibrations. The microphones Pressure to Free field correction coefficients are applied to pressure response. Reference level taken at 1kHz.



Casella CEL Regen House, Wolseley Road, Kempston, Bedford MK42 7JY

Phone: +44(0) 1234 844100

Fax: +44(0) 1234 841490 E-mail: info@casellameasurement.com www.casellameasurement.com

Casella CEL. Inc. a subsidiary of IDEAL Industries, Inc.

415 Lawrence Bell Drive

Buffaln NY 14221

Toll Free. (800) 366-2966 Tel: (603) 672-0031 Fax: (603) 672-8053

E-mail: info@casellausa.com www.casellausa.com



Certificate of Conformity and Calibration

Instrument Model:-

CEL-633A

Serial Number Firmware revision 3756072 V129-09

Microphone Type:-

CEL-251

Preamplifier Type:-Serial Number

CEL-495 003527

Serial Number

1361

Instrument Class/Type:-

Applicable standards:-

IEC 61672: 2002 / EN 60651 (Electroacoustics - Sound Level Meters)

IEC 60651 1979 (Sound Level Meters), ANSI S1.4: 1983 (Specifications For Sound Level Meters)


Note:- The test sequences performed in this report are in accordance with the current Sound level meter Standard - IEC61672 The combination of tests performed are considered to confirm the products electro-acoustic performance to all applicable standards including superceeded Sound Level Meter Standards - IEC60651 and IEC60804.

Test Conditions:-

25 °C

Test Engineer:-Date of Issue'-

52 %RH 1010 mBar May 13, 2016



This test certificate confirms that the instrument specified above has been successfully tested to comply with the manufacturer's published specifications. Tests are performed using equipment traceable to national standards in accordance with Casella's ISO 9001:2008 quality procedures. This product is certified as being compliant to the requirements of the CE Directive.

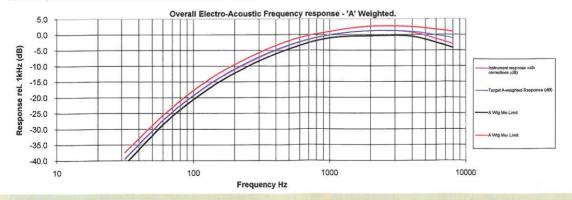
Test Summary:-

All Tests Pass Self Generated Noise Test All Tests Pass Electrical Signal Test Of Frequency Weightings All Tests Pass Frequency & Time Weightings At 1 kHz Level Linearity On The Reference Level Range **All Tests Pass All Tests Pass** Toneburst Response Test **All Tests Pass** C-peak Sound Levels **All Tests Pass** Overload Indication **All Tests Pass** Acoustic Tests

Combined Electro-Acoustic Frequency Response - A Weighted

Combined Flectro-Acoustic Frequency Response - A Weighted (IEC 61672-3:2006)

The following A-Weighted frequency response graph shows this instruments overall frequency response based upon the application of multi-frequency pressure field calibrations. The microphones Pressure to Free field correction coefficients are applied to pressure response. Reference level taken at 1kHz.



Casella CEL Regen House, Wolseley Road, Kempston, Bedford MK42 7JY

Phone: +44(0) 1234 844100 Fax: +44(0) 1234 841490 E-mail: info@casellameasurement.com www.casellameasurement.com Casella CEL. Inc. a subsidiary of IDEAL Industries, Inc.

415 Lawrence Bell Drive I Init 4

Buffalo. NY 14221

Toll Free. (800) 366-2966

(603) 672-0031 Fax: (603) 672-8053 E-mail: info@casellausa.com

www.casellausa.com

Fugro Development Centre. 5 Lok Yi Street, Tai Lam, Tuen Mun, N.T., Hong Kong.

: +852 2450 8233 Fax +852 2450 6138 E-mail: matlab@fugro.com Website: www.materialab.com.hk



Report no.: 161966CA162301

Page 1 of 1

CALIBRATION CERTIFICATE OF SOUND LEVEL METER

Client Supplied Information

Client: Materialab Consultants Ltd.

Address: Room 723 & 725, 7/F., Block B Profit Industrial Building, 1-15 Kwai Fung Crescent, Kwai Chung, N.T.

Project: Calibration Services Details of Unit Under Test, UUT

Description

Sound Level Meter

Manufacturer

Casella

Model No.

Casella (Model no. CEL-63X(meter), CEL-251(microphone), CEL-495(Preamplifier))

Serial No.

1057063 (meter), 01163(microphone), 002748 (Preamplifier))

Next Calibration Date

11-Nov-2017

Specification Limit

EN 61672: 2003 Type 1

Laboratory Information

Description

B & K Acoustic Multifunction Calibrator 4226 (Traditional free field setting)

Equipment ID.

R-108-1

Date of Calibration:

12-Nov-2016

Ambient Temperature: 22

Calibration Location:

Calibration Laboratory of MateriaLab

Method Used

By direct comparison

Calibration Results:

Parame	ters	Mean Value (dB)	Specific	Specification Limit(dB)			
	4000Hz	2.5	2.6	to	-0.6		
2 (8)	2000Hz	0.5	2.8	to	-0.4		
2 2 2	1000Hz	-0.9	1.1	to	-1.1		
A-weighing frequency	500Hz	-4.0	-1.8	to	-4.6		
response	250Hz	-9.1	-7.2	to	-10.0		
100000	125Hz	-16.5	-14.6	to	-17.6		
	63Hz	-26.5	-24.7	to	-27.7		
	31.5Hz	-39.2	-37.4	to	-41.4		
Differential level	94dB-104dB	0.3	± 0.6				
linearity	104dB-114dB	-0.1		± 0.6	;		

Remarks:

- 1. The equipment used in this calibration is traceable to recognized National Standards.
- 2. The mean value is the average of four measurements.
- 3. For calibration: Reference SPL are 94, 104 & 114dB, range setting is 20-140dB & time weighing is fast
- 4. The equipment does comply with EN 61672: 2003 Type 1 sound level meter for the above measurement.

Checked by:

CA-R-297 (22/07/2009)

Date: 1516 2016 Certified by:

** End of Report *

Room 723 & 725, 7/F, Block B, Profit Industrial Building, 1-15 Kwai Fung Crescent, Kwai Fong, Hong Kong.. : (852)-24508238 : (852)-24508032 Fax Email : mcl@fugro.com.hk



Appendix E

Environmental Monitoring Schedule

Room 723 & 725, 7/F, Block B,

Profit Industrial Building,

: (852)-24508238 1-15 Kwai Fung Crescent, Kwai Fong, : (852)-24508032 Fax Hong Kong. Email : mcl@fugro.com.hk



Project: KL/2014/03 - Kai Tak Development - Stage 3 Infrastructure Works for Developments at the **Southern Part of the Former Runway**

Impact Monitoring Schedule (December 2016)

Sun	Mon	Tue	Wed	Thur	Fri	Sat
				1 December 2016	2	3 TSP Monitoring Noise Monitoring
4	5	6	7	8	9 TSP Monitoring Noise Monitoring	10
11	12	13	14	15 TSP Monitoring Noise Monitoring	16	17
18	19	20 TSP Monitoring Noise Monitoring	21	22	23	24 TSP Monitoring Noise Monitoring
25	26	27	28	29	30 TSP Monitoring Noise Monitoring	31

- 1. Monitoring Locations KTD1a: Centre of Excellence in Paediatric (Children's Hospital), KTD2a: G/IC Zone next to Kwun Tong Bypass (Future at Site 3C1), KER1b: Site Boundary at Cheung Yip Street, close to open space car park area
- 2. TSP Monitoring: 24-hours TSP Monitoring per 6 days, and 3 x 1-hour TSP Monitoring per 6 days (as required in case of complaints)
- 3. Noise Monitoring: Leg (30 min) between 0700 and 1900 hours.

Room 723 & 725, 7/F, Block B,

Profit Industrial Building, 1-15 Kwai Fung Crescent, Kwai Fong,

: (852)-24508238 : (852)-24508032 Fax Hong Kong. Email: mcl@fugro.com.hk



Project: KL/2014/03 - Kai Tak Development - Stage 3 Infrastructure Works for Developments at the **Southern Part of the Former Runway**

Impact Monitoring Schedule (January 2017)

Sun	Mon	Tue	Wed	Thur	Fri	Sat
1 January	2	3	4	5 TSP Monitoring Noise Monitoring	6	7
8	9	10	11 TSP Monitoring Noise Monitoring	12	13	14
15	16	17 TSP Monitoring Noise Monitoring	18	19	20	21
22	23 TSP Monitoring Noise Monitoring	24	25	26	27 TSP Monitoring Noise Monitoring	28
29	30	31				

- 1. Actual monitoring may be subjected to change due to any safety concern or adverse weather condition
- 2. Monitoring Locations KTD1a: Centre of Excellence in Paediatric (Children's Hospital), KTD2a: G/IC Zone next to Kwun Tong Bypass (Future at Site 3C1), KER1b: Site Boundary at Cheung Yip Street, close to open space car park area
- 3. TSP Monitoring: 24-hours TSP Monitoring per 6 days, and 3 x 1-hour TSP Monitoring per 6 days (as required in case of complaints)
- 4. Noise Monitoring: Leg (30 min) between 0700 and 1900 hours.

Room 723 & 725, 7/F, Block B,

Profit Industrial Building, 1-15 Kwai Fung Crescent, Kwai Fong,

: (852)-24508238 : (852)-24508032 Fax Hong Kong. Email: mcl@fugro.com.hk



Project: KL/2014/03 - Kai Tak Development - Stage 3 Infrastructure Works for Developments at the **Southern Part of the Former Runway**

Impact Monitoring Schedule (February 2017)

Sun	Mon	Tue	Wed	Thur	Fri	Sat
			1 February			4
5	6	7	8 TSP Monitoring Noise Monitoring	9	10	11
12	13	14 TSP Monitoring Noise Monitoring	15	16	17	18
19	20 TSP Monitoring Noise Monitoring	21	22	23	24	25 TSP Monitoring Noise Monitoring
26	27	28				

- 1. Actual monitoring may be subjected to change due to any safety concern or adverse weather condition
- 2. Monitoring Locations KTD1a: Centre of Excellence in Paediatric (Children's Hospital), KTD2a: G/IC Zone next to Kwun Tong Bypass (Future at Site 3C1), KER1b: Site Boundary at Cheung Yip Street, close to open space car park area
- 3. TSP Monitoring: 24-hours TSP Monitoring per 6 days, and 3 x 1-hour TSP Monitoring per 6 days (as required in case of complaints)
- 4. Noise Monitoring: Leq (30 min) between 0700 and 1900 hours.

Room 723 & 725, 7/F, Block B,

Profit Industrial Building, Tel : (8
1-15 Kwai Fung Crescent, Kwai Fong, Fax : (8
Hong Kong. Email : m

Tel : (852)-24508238 Fax : (852)-24508032 Email : mcl@fugro.com.hk



Project: <u>KL/2014/03 - Kai Tak Development – Stage 3 Infrastructure Works for Developments at the Southern Part of the Former Runway</u>

Impact Monitoring Schedule (March 2017)

Sun	Mon	Tue	Wed	Thur	Fri	Sat
			1 March	2	3 TSP Monitoring Noise Monitoring	4
5	6	7	8	9 TSP Monitoring Noise Monitoring	10	11
12	13	14	15 TSP Monitoring Noise Monitoring	16	17	18
19	20	21 TSP Monitoring Noise Monitoring	22	23	24	25
26	27 TSP Monitoring Noise Monitoring	28	29	30	31	

- 1. Actual monitoring may be subjected to change due to any safety concern or adverse weather condition
- 2. Monitoring Locations KTD1a: Centre of Excellence in Paediatric (Children's Hospital), KTD2a: G/IC Zone next to Kwun Tong Bypass (Future at Site 3C1), KER1b: Site Boundary at Cheung Yip Street
- 3. TSP Monitoring: 24-hours TSP Monitoring per 6 days, and 3 x 1-hour TSP Monitoring per 6 days (as required in case of complaints)
- 4. Noise Monitoring: Leq (30 min) between 0700 and 1900 hours.

Room 723 & 725, 7/F, Block B, Profit Industrial Building, 1-15 Kwai Fung Crescent, Kwai Fong, Hong Kong.. : (852)-24508238 : (852)-24508032 Fax : mcl@fugro.com.hk Email



Appendix F

Air Quality Monitoring Data

24-hour TSP Monitoring Result for Kai Tak Development - Stage 3 Infrastructure Works for Developments at the Southern Part of the Former Runway

KTD1a - Centre of Excellence in Paediatrics (Children's Hospital)

Start Date	Weather	Air Temperature	Atmospheric Pressure, Pa	Filter W		Particulate weight (g)				Average flow	Total volume	Conc. (ug/m³)	Action Level	Limit Level
	Condition	(K)	(mmHg)	Initial	Final	weight (g)	111116(1113)	Initial	Final	(m³/min.)	(m ³⁾	(ug/m)	(ug/m ³)	(ug/m ³)
3-Dec-16	Hazy	294.3	765.7	2.8183	3.2711	0.4528	24	1.69	1.67	1.68	2614.4	173		
9-Dec-16	Fine	292.4	761.6	2.7946	3.2013	0.4067	24	1.65	1.67	1.66	2489.1	163		
15-Dec-16	Fine	291.0	767.0	2.8305	3.1426	0.3121	24	1.53	1.51	1.52	2221.9	140	177	260
20-Dec-16	Fine	294.3	763.0	2.8254	3.3148	0.4894	24	1.71	1.67	1.69	2819.0	174	177	200
24-Dec-16	Cloudy	291.1	764.5	2.8256	2.9788	0.1532	24	1.46	1.44	1.45	2092.4	73		
30-Dec-16	Fine	289.6	768.2	2.8165	2.9480	0.1315	24	1.54	1.51	1.52	2179.2	60		
											Min	60		
											Max	171	Ī	

Max 174
Average 131

KTD2a - G/IC Zone next to Kwun Tong Bypass (Future Hospital at Site 3C1)

KIDZa - O/I	IC ZONE N	EXT TO INWUIT TOIL	ig bypass (i ai	ure mospi	itai at Oito	301)								
Start Date	Weather	Air Temperature	Atmospheric Pressure, Pa	Filter We	eight (g)	Particulate weight (g)		/m3/r	Rate min.)	Average flow	Total volume	Conc. (ug/m³)	Action Level	Limit Level
	Condition	(K)	(mmHg)	Initial	Final	weight (g)	111116(1113)	Initial	Final	(m³/min.)	(m ³⁾	(ug/III)	(ug/m ³)	(ug/m ³)
3-Dec-16	Hazy	294.3	765.7	2.7548	2.9657	0.2109	24	1.59	1.57	1.58	2271.4	93		
9-Dec-16	Fine	292.4	761.6	2.8517	3.0439	0.1922	24	1.59	1.64	1.61	2325.0	83		
15-Dec-16	Fine	291.0	767.0	2.8170	2.9428	0.1258	24	1.67	1.64	1.66	2386.7	53	157	260
20-Dec-16	Fine	294.3	763.0	2.8333	2.9385	0.1052	24	1.21	1.42	1.32	1896.8	55	137	200
24-Dec-16	Cloudy	291.1	764.5	2.8227	2.8660	0.0433	24	1.60	1.57	1.58	2277.6	19		1
30-Dec-16	Fine	289.6	768.2	2.8070	2.8755	0.0685	24	1.45	1.42	1.44	2070.8	33		
											Min	19		
											Max	93	Ī	

KER1b - Site Boundary at Cheung Yip Street

KEKID - SI	te bounda	ry at Cheung 11	p Street											
Start Date	Weather	Air Temperature	Atmospheric Pressure, Pa	Filter W	eight (g)	Particulate weight (g)				Average flow	Total volume	Conc.	Action Level	Limit Level
	Condition	(K)	(mmHg)	Initial	Final	weight (g)	111110(1113)	Initial	Final	(m³/min.)	(m ³⁾	(ug/m ³)	(ug/m ³)	(ug/m ³)
3-Dec-16	Hazy	294.3	765.7	2.8164	3.0735	0.2571	24	1.27	1.26	1.26	1860.3	138		
9-Dec-16	Fine	292.4	761.6	2.8416	3.0803	0.2387	24	1.49	1.47	1.48	2165.8	110		
15-Dec-16	Fine	291.0	767.0	2.8117	3.1280	0.3163	24	1.50	1.47	1.49	2202.9	144	172	260
20-Dec-16	Fine	294.3	763.0	2.8283	3.0293	0.2010	24	1.05	1.04	1.05	1537.4	131	172	200
24-Dec-16	Cloudy	291.1	764.5	2.8258	3.0739	0.2481	24	1.37	1.35	1.36	2065.9	120		
30-Dec-16	Fine	289.6	768.2	2.8144	3.0867	0.2723	24	1.51	1.53	1.52	2226.4	122		

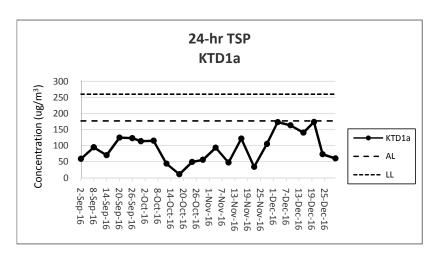
Min 110 Max 144 Average 128

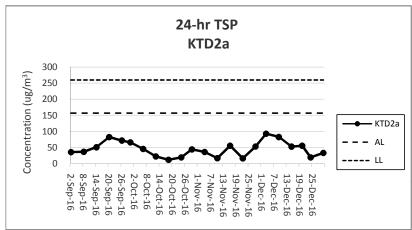
Average

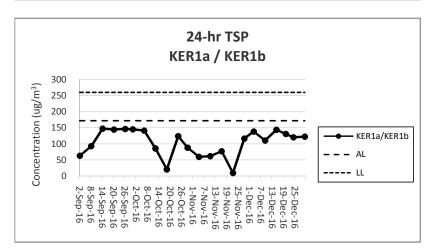
56

Note:

<u>Underline</u>: Exceedance of Action Level <u>Underline and Bold</u>: Exceedance of Limit Level







Note:

- 1) The major activities being carried out on site during the reporting period can be referred to Section 1.3.2.
- 2) The weather conditions during the reporting period can be referred to Appendix K.
- 3) Any other factors which might affect the monitoing results can be referred to Section 2.6.4.
- 4) QA/QC results, calibration results and detection limits can be referred to Appendix D.
- 5) The 24-hour TSP monitoring location KER1a was replaced by KER1b, effective from 16 November 2016.

Room 723 & 725, 7/F, Block B, Profit Industrial Building, 1-15 Kwai Fung Crescent, Kwai Fong, Hong Kong.. : (852)-24508238 : (852)-24508032 Fax : mcl@fugro.com.hk Email



Appendix G

Noise Monitoring Data

Noise Impact Monitoring Result for Kai Tak Development - Stage 3 Infrastructure Works for Developments at the Southern Part of the Former Runway

KTD 1a: Centre of Excellence in Paediatrics (Children's Hospital)

Date	Start Time	Leq 30min dB(A)	L10 dB(A)	L90 dB(A)	Wind Speed (m/s)	Weather
3-Dec-16	10:21	68	71	64	0.8	Hazy
9-Dec-16	10:42	69	72	65	1.1	Fine
15-Dec-16	13:23	68	70	65	1.0	Fine
20-Dec-16	10:25	71	73	67	0.6	Fine
24-Dec-16	10:43	69	72	65	3.9	Cloudy
30-Dec-16	11:10	70	70	69	0.4	Fine
	Max	71	_			
	B.#*					

KTD 2a: G/IC Zone next to Kwun Tong Bypass (Future Hospital at Site 3C1)

Long 20min 140 100 Wind Speed						
Date	Start Time	Leq 30min dB(A)	L10 dB(A)	L90 dB(A)	Wind Speed (m/s)	Weather
Date	Start Time	UD(A)	UD(A)	UB(A)	(11/5)	weather
3-Dec-16	10:56	63	65	62	1.4	Hazy
9-Dec-16	11:18	65	67	61	1.6	Fine
15-Dec-16	14:00	65	67	61	0.9	Fine
20-Dec-16	9:35	64	66	62	1.2	Fine
24-Dec-16	10:09	65	66	63	2.0	Cloudy
30-Dec-16	10:33	69	69	69	0.6	Fine

Max	69
Min	63
Limit Level	75

KER 1b: Site Boundary at Cheung Yip Street

Limit Level

Date	Start Time	Leq 30min dB(A)	L10 dB(A)	L90 dB(A)	Wind Speed (m/s)	Weather
3-Dec-16	9:43	67	69	64	1.1	Hazy
9-Dec-16	11:59	67	69	63	0.6	Fine
15-Dec-16	12:42	64	66	63	0.8	Fine
20-Dec-16	11:05	74	78	66	0.6	Fine
24-Dec-16	11:21	71	73	69	1.5	Cloudy
30-Dec-16	11:48	69	69	69	0.7	Fine
`						

 Max
 74

 Min
 64

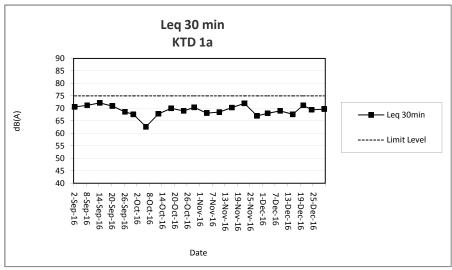
 Limit Level
 75

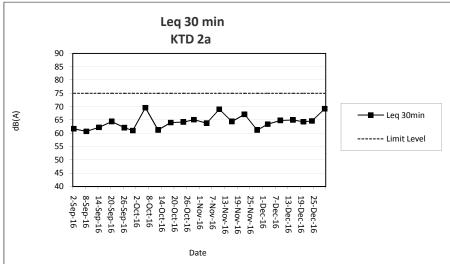
Note:

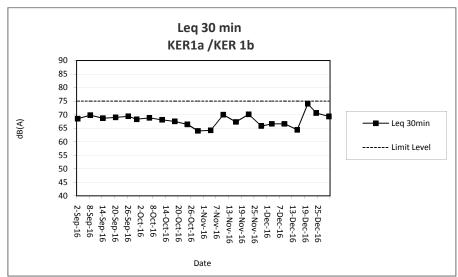
KTD1a: Façade Measurement

KTD2a & KER1b: Free-field measurement (+3dB(A) correction has been applied)

No raining or wind with speed over 5 m/s was observed during noise monitoring according to the onsite observation.







Note

- 1) The major activities being carried out on site during the reporting period can be referred to Section 1.3.2.
- 2) The weather conditions during the reporting period can be referred to Appendix K.
- 3) Any other factors which might affect the monitoing results can be referred to Section 3.7.2.
- 4) QA/QC results, calibration results and detection limits can be referred to Appendix D.
- 5) Noise monitoring location KER1a was replaced by KER1b, effective from 16 November 2016.

Room 723 & 725, 7/F, Block B, Profit Industrial Building, 1-15 Kwai Fung Crescent, Kwai Fong, Hong Kong.. : (852)-24508238 : (852)-24508032 Fax : mcl@fugro.com.hk Email



Appendix H

Events and Action Plan

Room 723 & 725, 7/F, Block B,

Profit Industrial Building, 1-15 Kwai Fung Crescent, Kwai Fong, Hong Kong.. : (852)-24508238 : (852)-24508032 Tel Fax : mcl@fugro.com.hk Email



	Action Plan for Construction Dust Monitoring ACTION					
EVENT	ET	IEC	ER	Contractor		
Action Level			•			
Exceedance for one sample.	Identify sources, investigate the causes of complaint and propose remedial measures. Inform IEC and ER. Repeat measurement to confirm finding;. Increase monitoring frequency	Check monitoring data submitted by the ET. Check the Contractor's working methods.	Notify the Contractor.	Rectify any unacceptable practices. Amend working methods agreed with the ER as appropriate.		
Exceedance for two or more consecutive samples.	1.Identify sources. 2.Inform the IEC and ER. 3.Advise the ER on the effectiveness of the proposed remedial measures; 4.Repeat measurements to confirm findings. 5.Increase monitoring frequency to daily. 6.Discuss with the IEC, ER and Contractor on remedial action required. 7.If exceedance continues, arrange meeting with the IEC, Contractor and ER. 8.If exceedance stops, cease additional monitoring.	Check monitoring data submitted by the ET. Check the Contractor's working methods. Discuss with the ET, ER and Contractor on possible remedial measures if required. Advise the ER on the effectiveness of proposed remedial measures if required.	Notify the Contractor. Ensure remedial measures properly implemented.	Submit proposals for remedial action to the ER within 3 working days of notification. Implement the agreed proposals. Amend proposal as appropriate		
Limit Level	1			1		
Exceedance for one sample.	1. Identify sources, investigate causes of exceedance and proposed remedial measures. 2. Inform the IEC, ER, and Contractor. 3. Repeat measurement to confirm finding. 4. 4. Increase monitoring frequency to daily. 5. Assess effectiveness of the Contractor's remedial action and keep the IEC and ER informed of the results 1. Notify the IEC, ER and	1. Check monitoring data submitted by the ET. 2. Check the Contractor's working methods. 3. Discuss with the ET, ER and Contractor on possible remedial measures. 4. Advise the ER and ET on the effectiveness of the proposed remedial measures. 5. Supervise the implementation of remedial measures.	Confirm receipt of the notification of exceedance in writing. Notify the Contractor. Ensure remedial measures are properly implemented. Confirm receipt of the	Take immediate action to avoid further exceedance. Submit proposals for remedial action to the ER and copy to the ET and IEC within 3 working days of notification. Implement the agreed proposals. Amend proposal as appropriate. Take immediate action		
Exceedance for two or more consecutive samples	 Notify the IEC, ER and Contractor. Identify sources. Repeat measurements to confirm findings. Increase monitoring frequency to daily. Carry out analysis of the Contractor's working procedures with the ER to determine the possible mitigation to be implemented. Arrange meeting with the IEC and ER to 	Discuss amongst the ER, ET and Contractor on the potential remedial action. Review the Contractor's remedial action whenever necessary to assure their effectiveness and advise the ER and ET accordingly. Supervise the implementation of remedial measures.	1. Confirm receipt of the notification of exceedance in writing. 2. Notify the Contractor. 3. In consultation with the IEC and ET, agree with the Contractor on the remedial measures to be implemented. 4. Ensure remedial measures are properly implemented. 5. If exceedance	Take immediate action to avoid further exceedance. Submit proposals for remedial action to the ER and copy to the IEC and ET within 3 working days of notification. Implement the agreed proposals. Resubmit proposals if problems still not under control. Stop the relevant portion of works as		

Room 723 & 725, 7/F, Block B, Profit Industrial Building, 1-15 Kwai Fung Crescent, Kwai Fong, Hong Kong.. : (852)-24508238 : (852)-24508032 : mcl@fugro.com.hk Tel Fax Email



EVENT	ACTION				
EVENT	ET	IEC	ER	Contractor	
	discuss the remedial action to be taken. 7. Assess the effectiveness of the Contractor's remedial action and keep the IEC, EPD and ER informed of the results. 8. If exceedance stops, cease additional monitoring		continues, consider what portion of works is responsible and instruct the Contractor to stop that portion of works until the exceedance is abated.	determined by the ER until the exceedance is abated.	

Room 723 & 725, 7/F, Block B,

Profit Industrial Building, 1-15 Kwai Fung Crescent, Kwai Fong, Hong Kong..

: (852)-24508238 : (852)-24508032 Tel Fax : mcl@fugro.com.hk Email



Event and Action Plan for Noise Impact

EVENT	ACTION					
EVENT	ET	IEC	ER	Contractor		
Action Level	1.Notify the IEC, ER and Contractor. 2.Carry out investigation. 3.Report the results of investigation to the IEC and Contractor. 4.Discuss jointly with the ER and Contractor and formulate remedial measures. 5.Increase the monitoring frequency to check the mitigation effectiveness	Review the monitoring data submitted by the ET. Review the construction methods and proposed redial measures by the Contractor, and advise the ET and ER if the proposed remedial measures would be sufficient	Notify the Contractor. Require the Contractor to propose remedial measures for implementation if required.	Submit noise mitigation proposals to the ER and copy to the IEC and ET. Implement noise mitigation proposals.		
Limit Level	1.Notify the IEC, ER and Contractor. 2.Identify sources. 3.Repeat measurements to confirm findings. 4.Carry out analysis of the Contractor's working procedures with the ER and Contractor to determine possible mitigations to be implemented. 5.Record the causes and action taken for the exceedances. 6.Increase the monitoring frequency. 7.Assess the effectiveness of the Contractor's remedial action with the ER and keep the IEC informed of the results. 8.If exceedance stops, cease additional monitoring	1.Discuss amongst the ER, ET and Contractor on the potential remedial action. 2.Review the Contractor's remedial action whenever necessary to assure their effectiveness and advise the ER accordingly. 3.Supervise the implementation of remedial measures.	1. Confirm receipt of notification of exceedance in writing. 2. Notify the Contractor. 3. Require the Contractor to propose remedial measures for the analysed noise problems. 4. Ensure remedial measures are properly implemented. 5. If exceedance continues, consider what portion of work is responsible and instruct the Contractor to stop that portion of works until the exceedance is abated.	1.Take immediate action to avoid further exceedance. 2.Submit proposals for remedial action to the ER and copy to the ET and IEC within 3 working days of notification. 3.Implement the agreed proposals. 4.Resubmit proposals if problems still not under control. 5.Stop the relevant portion of works as determined by the ER until the exceedance is abated.		

Room 723 & 725, 7/F, Block B,

Profit Industrial Building, 1-15 Kwai Fung Crescent, Kwai Fong, Hong Kong.. : (852)-24508238 : (852)-24508032 Fax : mcl@fugro.com.hk Email



Event and Action Plan for Landscape and Visual Impact

EVENT	ACTION				
EVENI	ET	IEC	ER	Contractor	
Non-conformity on one occasion	1. Identify Source 2. Inform the IEC and the ER 3. Discuss remedial actions with the IEC, the ER and the Contractor 4. Monitor remedial actions until rectification has been completed	Check report Check the Contractor's working method Discuss with the ET and the Contractor on possible remedial measures Advise the ER on effectiveness of proposed remedial measures. Check implementation of remedial measures.	Notify Contractor Ensure remedial measures are properly implemented	Amend working methods Rectify damage and undertake any necessary replacement	
Repeated Non-conformity	1. Identify Source 2. Inform the IEC and the ER 3. Increase monitoring frequency 4. Discuss remedial actions with the IEC, the ER and the Contractor 5. Monitor remedial actions until rectification has been completed 6. If exceedance stops, cease additional monitoring	1. Check monitoring report 2. Check the Contractor's working method 3. Discuss with the ET and the Contractor on possible remedial measures 4. Advise the ER on effectiveness of proposed remedial measures 5. Supervise implementation of remedial measures.	Notify the Contractor Ensure remedial measures are properly implemented	Amend working methods Rectify damage and undertake any necessary replacement	

Room 723 & 725, 7/F, Block B, Profit Industrial Building, 1-15 Kwai Fung Crescent, Kwai Fong, Hong Kong.. : (852)-24508238 : (852)-24508032 : mcl@fugro.com.hk Tel Fax Email



Appendix I

Waste Flow Table

Room 723 & 725, 7/F, Block B, Profit Industrial Building,

1-15 Kwai Fung Crescent, Kwai Fong, Hong Kong.. Tel : (852)-24508238 Fax : (852)-24508032 Email : mcl@fugro.com.hk



		Actual Quant	tities of Inert C&I	Materials Gene	erated Monthly		Actual	Quantities of Non-	inert C&D Wast	es Generated M	onthly
Monthly Ending	Total Quantity Generated (Inert C&D)	Hard Rock and Large Broken Concrete	Reused in the Contract	Reused in other Projects	Disposed as Public Fill	Imported Fill	Metals	Paper/ cardboard packaging	Plastics (see Note 2)	Chemical Waste	Others, e.g. general refuse
	(in '000m ³)	(in '000m ³)	(in '000m ³)	(in '000m ³)	(in '000m ³)	(in '000m ³)	(in '000 kg)	(in '000kg)	(in '000kg)	(in '000kg)	(in '000m ³)
2016 Jan	0.159	0.101	0.058	Nil	Nil	Nil	Nil	0.023	0.00002	0.0158	0.0335
2016 Feb	0.291	0.050	0.241	Nil	Nil	Nil	1.34	0.023	0.00002	0.0158	0.0335
2016 Mar	2.7389	0.0407	0.0662	Nil	2.632	Nil	5.92	0.023	0.00002	0.0158	0.0571
2016 Apr	4.1718	0.0578	0.462	Nil	3.652	Nil	12.5	0.023	0.00002	0.0158	0.0426
2016 May	3.592	Nil	0.299	Nil	3.293	Nil	5.23	0.023	0.00002	0.0158	0.0621
2016 June	4.6035	Nil	0.8555	Nil	3.748	Nil	Nil	0.023	0.00002	0.0158	0.0619
2016 July	6.155	0.153	0.015	Nil	5.987	Nil	7.84	0.023	0.00002	0.0158	0.0433
2016 Aug	5.1155	Nil	Nil	Nil	5.1155	Nil	19.93	0.023	Nil	Nil	0.0147
2016 Sept	7.2267	Nil	Nil	Nil	7.2267	Nil	33.65	0.023	Nil	Nil	0.0103
2016 Oct	4.6448	Nil	Nil	Nil	4.6448	Nil	13.30	0.023	Nil	Nil	0.0385
2016 Nov	6.1626	Nil	Nil	Nil	6.1626	Nil	27.06	0.023	Nil	Nil	0.0192
2016 Dec	6.3522	Nil	Nil	Nil	6.3522	Nil	13.30	0.023	Nil	Nil	0.0121
Total	51.213	0.4025	1.9967	Nil	48.8138	Nil	140.07	0.276	0.00014	0.1106	0.4288

Note:

¹⁾ The waste flow table shall also include C&D materials that are specified in the Contract to be imported for use at the Site.

²⁾ Plastics refer to plastic bottles/containers, plastic sheets/foam from packaging materials.

Room 723 & 725, 7/F, Block B,

Profit Industrial Building, 1-15 Kwai Fung Crescent, Kwai Fong, : (852)-24508238 : (852)-24508032 Fax Hong Kong.. Email : mcl@fugro.com.hk



Appendix J

Environmental Mitigation Implementation Schedule (EMIS)

Room 723 & 725, 7/F, Block B, Profit Industrial Building,

1-15 Kwai Fung Crescent, Kwai Fong, Hong Kong..



EIA Ref	EM&A Ref	Environmental Protection Measures / Mitigation Measures	Who to implement the measure	Location / Timing	Construction Phase Implementation Status
Air Quality Measur	<u>es</u>				
New Distributor Ro	oads Serving the Pla	anned KTD			
AEIAR-130/2009 S3.2	AEIAR 130/2009 EM&A Manual S2.2	8 times daily watering of the work site with active dust emitting activities.	Contractor	All relevant worksites	Implemented
Decommissioning	of the Radar Station	n of the former Kai Tak Airport			1
AEIAR-130/2009 S5.2.19	AEIAR 130/2009 EM&A Manual S4.2.4	The excavation area should be limited to as small in size as possible and backfilled with clean and/or treated soil shortly after excavation work. The exposed excavated area should be covered by the tarpaulin during night time. The top layer soils should be sprayed with fine misting of water immediately before the excavation.	Contractor	All relevant worksites	Implemented
Trunk Road T2	l				1
AEIAR-174/2013 S4.9.2.1	AEIAR-174/2013 EM&A Manual S2.3.1.1	Watering of the construction areas 12 times per day to reduce dust emissions by 91.7%, with reference to the "Control of Open Fugitive Dust Sources" (USEPA AP-42). The amount of water to be applied would be 0.91L/m2 for the respective watering frequency.	Contractor	All relevant worksites	Implemented
		Dust enclosures with watering would be provided along the loading ramps and conveyor belts for unloading the C&D materials to the barge for dust suppression.	Contractor	All relevant worksites	Not Applicable
		8 km per hour is the recommended limit of the speed for vehicles on unpaved site roads.	Contractor	All relevant worksites	Implemented
		Good Site Practices			
AEIAR-130/2009	AEIAR 130/2009	Stockpiling site(s) should be lined with impermeable sheeting and bunded. Stockpiles should	Contractor	All relevant	Partially

Room 723 & 725, 7/F, Block B, Profit Industrial Building,



EIA Ref	EM&A Ref	Environmental Protection Measures / Mitigation Measures	Who to implement the measure	Location / Timing	Construction Phase Implementation Status			
S3.2, S5.2.19, AEIAR-174/2013	EM&A Manual S2.2, S4.2, AEIAR	EM&A Manual		be fully covered by impermeable sheeting to reduce dust emission.		worksites	Implemented	
\$4.9.2.2	174/2013 EM&A Manual S2.3.1.2	Use of regular watering to reduce dust emissions from exposed site surfaces and unpaved roads, particularly during dry weather. Use of frequent watering for particularly dusty construction areas and areas close to ASRs.	Contractor	All relevant worksites	Implemented			
		Misting for the dusty material should be carried out before being loaded into the vehicle. Any vehicle with an open load carrying area should have properly fitted side and tail boards.	Contractor	All relevant worksites	Implemented			
		Material having the potential to create dust should not be loaded from a level higher than the side and tail boards and should be dampened and covered by a clean tarpaulin.	Contractor	All relevant worksites	Implemented			
		Tarpaulin covering of all dusty vehicle loads transported to, from and between site locations; The tarpaulin should be properly secured and should extent at least 300 mm over the edges of the sides and tailboards. The material should also be dampened if necessary before transportation.	Contractor	All relevant worksites	Implemented			
					The vehicles should be restricted to maximum speed of 10 km per hour. Confined haulage and delivery vehicle to designated roadways insider the site. Onsite unpaved roads should be compacted and kept free of lose materials.	Contractor	All relevant worksites	Implemented
				Vehicle washing facilities should be provided at every vehicle exit point. Every vehicle should be washed to remove any dusty materials from its body and wheels before leaving the construction sites.	Contractor	All relevant worksites	Implemented	
					The area where vehicle washing takes place and the section of the road between the washing facilities and the exit point should be paved with concrete, bituminous materials or hardcores.			
		Every main haul road should be scaled with concrete and kept clear of dusty materials or sprayed with water so as to maintain the entire road surface wet.	Contractor	All relevant worksites	Implemented			
		Every stock of more than 20 bags of cement or dry pulverised fuel ash (PFA) should be covered entirely by impervious sheeting or placed in an area sheltered on the top and the 3 sides.	Contractor	All relevant worksites	Implemented			

Room 723 & 725, 7/F, Block B, Profit Industrial Building,



EIA Ref	EM&A Ref	Environmental Protection Measures / Mitigation Measures	Who to implement the measure	Location / Timing	Construction Phase Implementation Status
		Cement or dry PFA delivered in bulk should be stored in a closed silo fitted with an audible high level alarm which is interlocked with the material filling line and no overfilling is allowed.	Contractor	All relevant worksites	Implemented
		Loading, unloading, transfer, handling or storage of bulk cement or dry PFA should be carried out in a totally enclosed system or facility, and any vent or exhaust should be fitted with an effective fabric filter or equivalent air pollution control system.	Contractor	All relevant worksites	Implemented
		Side enclosure and covering of any aggregate or dusty material storage piles to reduce emissions. Where this is not practicable owing to frequent usage, watering shall be applied to aggregate fines.	Contractor	All relevant worksites	Partially Implemented
		Open stockpiles shall be avoided or covered. Prevent placing dusty material storage piles near ASRs.	Contractor	All relevant worksites	Partially Implemented
		Routing of vehicles and position of construction plant should be at the maximum possible distance from ASRs.	Contractor	All relevant worksites	Not Applicable
		<u>Dark smoke</u>			
		Dark smoke emission shall be control in accordance with the Air Pollution Control (Smoke) Regulation and ETWB TCW 19/2005.	Contractor	All relevant worksites	Implemented
		Plant and equipment should be well maintained to prevent dark smoke emission.	Contractor	All relevant worksites	Implemented
Noise Measures					
Trunk Road T2					
AEIAR-174/2013 \$5.9.2.1	AEIAR-174/2013 EM&A Manual S3.4.1.1	The use of quieter plant, including Quality Powered Mechanical Equipment (QPME) is specified for the list of equipment: • Concrete lorry mixer • Dump Truck, 5.5 tonne < gross vehicle weight <= 38 tonne • Generator, Super Silenced, 70 dB(A) at 7m	Contractor	All relevant worksites	Implemented

Room 723 & 725, 7/F, Block B, Profit Industrial Building,

1-15 Kwai Fung Crescent, Kwai Fong, Hong Kong..



EIA Ref	EM&A Ref	Environmental Protection Measures / Mitigation Measures	Who to implement the measure	Location / Timing	Construction Phase Implementation Status
		 Poker, vibratory, Hand-held (electric) Water Pump, Submersible (Electric) Mobile Crane - KOBELCO CKS900 Excavator, wheeled/tracked - HYUNDAI R80CR-9 			
		Use of temporary or fixed noise barriers with a surface density of at least 10kg/m² to screen noise from movable and stationary plant.	Contractor	All relevant worksites	Implemented
		Use of enclosures with covers at top and three sides and a surface density of at least 10kg/m ² to screen noise from generally static noisy plant such as air compressors.	Contractor	All relevant worksites	Implemented
		Use of acoustic fabric for the silent piling system, drill rigs, rock drills etc.	Contractor	All relevant worksites	Implemented
		Good Site Practices			
AEIAR-130/2009 S3.3, S5.3.10, AEIAR-174/2013	AEIAR 130/2009 EM&A Manual	Only well-maintained plant should be operated on-site and plant shall be serviced regularly during the construction/ decommissioning program.	Contractor	All relevant worksites	Implemented
\$5.9.2.1	S2.3, S4.3.2, AEIAR-174/2013 EM&A Manual S3.4.1.1	Silencers or mufflers on construction equipment should be utilized and shall be properly maintained during the construction/ decommissioning program.	Contractor	All relevant worksites	Implemented
	33.4.1.1	Mobile plant, if any, should be sited as far away from NSRs as possible.	Contractor	All relevant worksites	Implemented
		Machines and plant (such as trucks) that may be in intermittent use shall be shut down between works periods or should be throttled down to a minimum.	Contractor	All relevant worksites	Implemented
		Plant known to emit noise strongly in one direction shall, wherever possible, be orientated so that the noise is directed away from the nearby NSRs.	Contractor	All relevant worksites	Implemented
		Material stockpiles and other structures should be effectively utilized, wherever practicable, in screening noise from on-site construction/ decommissioning activities.	Contractor	All relevant worksites	Implemented

Room 723 & 725, 7/F, Block B, Profit Industrial Building,

1-15 Kwai Fung Crescent, Kwai Fong, Hong Kong..



EIA Ref	EM&A Ref	Environmental Protection Measures / Mitigation Measures	Who to implement the measure	Location / Timing	Construction Phase Implementation Status
		Use of site hoarding as a noise barrier to screen noise at low level NSRs.	Contractor	All relevant worksites	Implemented
		For the use of hand held percussive breakers (with mass of above 10kg) and portable air compressors (supply air at 500 kPa or above), the noise level of such PME shall comply with a stringent noise emission standard and a noise emission label shall be obtained from the DEP before use at any time in construction site.	Contractor	All relevant worksites	Implemented
		Quiet powered mechanical equipment (PME) shall be used for the construction of the Project.	Contractor	All relevant worksites	Implemented
		Full enclosures shall be used to screen noise from relatively static PMEs (including air compressor, bar bender, concrete pump, generator and water pump) from sensitive receiver(s).	Contractor	All relevant worksites	Partially Implemented
		Movable cantilevered noise barriers shall be used to screen noise from mobile PMEs (including asphalt paver, breaker, excavator and hand-held breaker) from sensitive receiver(s). These movable cantilevered noise barriers shall be located close to the mobile PMEs and shall be moved/adjusted iteratively in step with each movement of the corresponding mobile PMEs in order to maximize their noise reduction effects.	Contractor	All relevant worksites	Implemented
		Only approved or exempted Non-road Mobile Machineries (NRMMs) including regulated machines and non-road vechicles with proper labels are allowed to be used in specified activities on-site.	Contractor	All relevant worksites	Implemented
Water Quality Mea	<u>sures</u>				
Trunk Road T2					
		Accidental Spillage			
AEIAR-174/2013 S6.4.8.5	AEIAR-174/2013 EM&A Manual S4.2.1.1	All bentonite slurry should be stored in a container that resistant to corrosion, maintained in good conditions and securely closed; The container should be labelled in English and Chinese and note that the container is for storage of bentonite slurry only.	Contractor	All relevant worksites	Implemented

Room 723 & 725, 7/F, Block B, Profit Industrial Building,

1-15 Kwai Fung Crescent, Kwai Fong, Hong Kong..



EIA Ref	EM&A Ref	Environmental Protection Measures / Mitigation Measures	Who to implement the measure	Location / Timing	Construction Phase Implementation Status
		The storage container should be placed on an area of impermeable flooring and bunded with capacity to accommodate 110% of the volume of the container size or 20% by volume stored in the area and enclosed with at least 3 sides.	Contractor	All relevant worksites	Implemented
		The storage container should be sufficiently covered to prevent rainfall entering the container or bunded area (water collected within the bund must be tested and disposed of as chemical waste, if necessary). An emergency clean up kit shall be readily available where bentonite fluid will be stored or used.	Contractor	All relevant worksites	Implemented
		The handling and disposal of bentonite slurries should be undertaken in accordance within ProPECC PN 1/94. Surplus bentonite slurries used in construction works shall be reconditioned and reused wherever practicable. Residual bentonite slurry shall be disposed of from the site as soon as possible as stipulated in Clause 8.56 of the General Specification for Civil Engineering Works. The Contractor should explore alternative disposal outlets for the residual bentonite slurry (dewatered bentonite slurry to be disposed to a public filling area and liquid bentonite slurry, if mixed with inert fill material, to be disposed to a public filling area) and disposal at landfill should be the last resort.	Contractor	All relevant worksites	Implemented
AEIAR-174/2013 S6.4.8.8	AEIAR-174/2013 EM&A Manual S4.2.1.1	In order to protect against impacts to the surrounding marine waters of the KTTS and Victoria Harbour in the event of an accidental spillage of fuel or oil, the Contractor will be required to prepare a spill response plan to the satisfaction of AFCD, EPD, FSD, Police, TD and WSD to define procedures for the control, containment and clean-up of any spillage that could occur on the construction site.	Contractor	All relevant worksites	Implemented
		Dredging, Reclamation and Filling			
		No dredging, reclamation or filling in the marine environment shall be carried out.	Contractor	All relevant worksites	Implemented
Decommissioning	of the Radar Station	n of the former Kai Tak Airport			
		Building Demolition			

Room 723 & 725, 7/F, Block B, Profit Industrial Building,

1-15 Kwai Fung Crescent, Kwai Fong, Hong Kong..



EIA Ref	EM&A Ref	Environmental Protection Measures / Mitigation Measures	Who to implement the measure	Location / Timing	Construction Phase Implementation Status
AEIAR-130/2009 S5.4	AEIAR 130/2009 EM&A Manual S4.4	The site practices outlined in ProPECC PN 1/94 "Construction Site Drainage" should be followed as far as practicable in order to minimise surface runoff and the chance of erosion.	Contractor	All relevant worksites	Implemented
	54.4	There is a need to apply to EPD for a discharge licence under the WPCO for discharging effluent from the construction site. The discharge quality is required to meet the requirements specified in the discharge licence. All the runoff, wastewater or extracted groundwater generated from the works areas should be treated so that it satisfies all the standards listed in the TM-DSS. It is anticipated that the wastewater generated from the works areas would be of small quantity. Monitoring of the treated effluent quality from the works areas should be carried out in accordance with the WPCO license which is under the ambit of regional office (RO) of EPD.	Contractor	All relevant worksites	Implemented
		General Construction Works			
		Construction Runoff			
AEIAR- 130/2009 S3.4, S5.4/ AEIAR- 174/2013 S6.4.8.1	AEIAR 130/2009 EM&A Manual S2.4, S4.4/ AEIAR- 174/2013 EM&A Manual S4.2.1.1	Exposed soil areas should be minimised to reduce the potential for increased siltation, contamination of runoff, and erosion. Construction runoff related impacts associated with the above ground construction activities can be readily controlled through the use of appropriate mitigation measures which include the use of sediment traps and adequate maintenance of drainage systems to prevent flooding and overflow.	Contractor	All relevant worksites	Implemented
		Construction site should be provided with adequately designed perimeter channel and pretreatment facilities and proper maintenance. The boundaries of critical areas of earthworks should be marked and surrounded by dykes or embankments for flood protection. Temporary ditches should be provided to facilitate runoff discharge into the appropriate watercourses, via a silt retention pond. Permanent drainage channels should incorporate sediment basins or traps and baffles to enhance deposition rates. The design of efficient silt removal facilities should be based on the guidelines in Appendix A1 of ProPECC PN 1/94.	Contractor	All relevant worksites	Implemented
		Ideally, construction works should be programmed to minimise surface excavation works during the rainy season (April to September). All exposed earth areas should be completed as soon as possible after earthworks have been completed, or alternatively, within 14 days of the cessation of earthworks where practicable. If excavation of soil cannot be avoided during the	Contractor	All relevant worksites	Implemented

Room 723 & 725, 7/F, Block B, Profit Industrial Building,



EIA Ref	EM&A Ref	Environmental Protection Measures / Mitigation Measures	Who to implement the measure	Location / Timing	Construction Phase Implementation Status
		rainy season, or at any time of year when rainstorms are likely, exposed slope surfaces should be covered by tarpaulin or other means.			
		Sediment tanks of sufficient capacity, constructed from pre-formed individual cells of approximately 6 to 8 m3 capacity, are recommended as a general mitigation measure which can be used for settling surface runoff prior to disposal. The system capacity is flexible and able to handle multiple inputs from a variety of sources and particularly suited to applications where the influent is pumped.	Contractor	All relevant worksites	Implemented
		Open stockpiles of construction materials (for examples, aggregates, sand and fill material) of more than 50 m³ should be covered with tarpaulin or similar fabric during rainstorms. Measures should be taken to prevent the washing away of construction materials, soil, silt or debris into any drainage system.	Contractor	All relevant worksites	Partially Implemented
		Manholes (including newly constructed ones) should always be adequately covered and temporarily sealed so as to prevent silt, construction materials or debris being washed into the drainage system and storm runoff being directed into foul sewers.	Contractor	All relevant worksites	Implemented
		Precautions to be taken at any time of year when rainstorms are likely, actions to be taken when a rainstorm is imminent or forecast, and actions to be taken during or after rainstorms are summarised in Appendix A2 of ProPECC PN 1/94. Particular attention should be paid to the control of silty surface runoff during storm events.	Contractor	All relevant worksites	Implemented
		Oil interceptors should be provided in the drainage system and regularly cleaned to prevent the release of oils and grease into the storm water drainage system after accidental spillages. The interceptor should have a bypass to prevent flushing during periods of heavy rain.	Contractor	All relevant worksites	Not Applicable
		An adequately designed and located wheel washing bay should be provided at every site exit, and wash-water should have sand and silt settled out and removed at least on a weekly basis to ensure the continued efficiency of the process. The section of access road leading to, and exiting from, the wheel-wash bay to the public road should be paved with sufficient backfall toward the wheel-wash bay to prevent vehicle tracking of soil and silty water to public roads and drains.	Contractor	All relevant worksites	Implemented

Room 723 & 725, 7/F, Block B, Profit Industrial Building,



EIA Ref	EM&A Ref	Environmental Protection Measures / Mitigation Measures	Who to implement the measure	Location / Timing	Construction Phase Implementation Status
		<u>Drainage</u>			
		It is recommended that on-site drainage system should be installed prior to the commencement of other construction activities. Sediment traps should be installed in order to minimise the sediment loading of the effluent prior to discharge into foul sewers. There should be no direct discharge of effluent from the site into the sea.	Contractor	All relevant worksites	Implemented
		All temporary and permanent drainage pipes and culverts provided to facilitate runoff discharge should be adequately designed for the controlled release of storm flows. All sediment control measures should be regularly inspected and maintained to ensure proper and efficient operation at all times and particularly following rain storms. The temporarily diverted drainage should be reinstated to its original condition when the construction work has finished or the temporary diversion is no longer required.	Contractor	All relevant worksites	Implemented
		Stormwater Discharges			
		Minimum distances of 100 m should be maintained between the existing or planned stormwater discharges and the existing or planned seawater intakes.	Contractor	All relevant worksites	Not Applicable
		Sewage Effluent			
		Construction work force sewage discharges on site are expected to be connected to the existing trunk sewer or sewage treatment facilities. The construction sewage may need to be handled by portable chemical toilets prior to the commission of the on-site sewer system. Appropriate numbers of portable toilets should be provided by a licensed contractor to serve the large number of construction workers over the construction site. The Contractor should also be responsible for waste disposal and maintenance practices.	Contractor	All relevant worksites	Implemented
		Debris and Litter			
		In order to maintain water quality in acceptable conditions with regard to aesthetic quality, contractors should be required, under conditions of contract, to ensure that site management is optimised and that disposal of any solid materials, litter or wastes to marine waters does not occur. Debris and refuse generated on-site should be collected, handled and disposed of	Contractor	All relevant worksites	Implemented

Room 723 & 725, 7/F, Block B, Profit Industrial Building,

1-15 Kwai Fung Crescent, Kwai Fong, Hong Kong..



EIA Ref	EM&A Ref	Environmental Protection Measures / Mitigation Measures	Who to implement the measure	Location / Timing	Construction Phase Implementation Status
		properly to avoid entering into the adjacent harbour waters. Stockpiles of cement and other construction materials should be kept covered when not being used.			
		Accidental Spillage			
		Oils and fuels should only be used and stored in designated areas which have pollution prevention facilities. To prevent spillage of fuels and solvents to the nearby harbour waters, all fuel tanks and storage areas should be provided with locks and be sited on sealed areas, within bunds of a capacity equal to 110% of the storage capacity of the largest tank, to prevent spilled fuel oils from reaching the coastal waters of the Victoria Harbour WCZ. The bund should be drained of rainwater after a rain event.	Contractor	All relevant worksites	Implemented
		Waste Management Measures			
		Waste Management Plan			
AEIAR-174/2013 S11.4.8.1	AEIAR-174/2013 EM&A Manual S9.2.1.2	Contractor should be requested to submit an outline Waste Management Plan (WMP) prior to the commencement of construction work, in accordance with the ETWB TC(W) No.19/2005 so as to provide an overall framework of waste management and reduction.	Contractor	All relevant worksites	Implemented
		Good Site Practices			
AEIAR-130/2009 S3.5, S5.5	AEIAR 130/2009 EM&A Manual S2.5, S4.5	Nomination of an approved person, such as a site manager, to be responsible for good site practices, arrangements for collection and effective disposal to an appropriate facility, of all wastes generated at the site.	Contractor	All relevant worksites	Implemented
		Training of site personnel in proper waste management and chemical waste handling procedures.	Contractor	All relevant worksites	Implemented
		Provision of sufficient waste disposal points and regular collection for disposal.	Contractor	All relevant worksites	Implemented
		Appropriate measures to minimize windblown litter and dust during transportation of waste by either covering trucks or by transporting wastes in enclosed containers.	Contractor	All relevant worksites	Implemented

Room 723 & 725, 7/F, Block B, Profit Industrial Building,



EIA Ref	EM&A Ref	Environmental Protection Measures / Mitigation Measures	Who to implement the measure	Location / Timing	Construction Phase Implementation Status
		A recording system for the amount of wastes generated, recycled and disposed of (including the disposal sites).	Contractor	All relevant worksites	Implemented
		Waste Reduction Measures			
		Sort C&D waste from demolition of the remaining structures to recover recyclable portions such as metals.	Contractor	All relevant worksites	Not Applicable
		Segregation and storage of different types of waste in different containers, skips or stockpiles to enhance reuse or recycling of materials and their proper disposal.	Contractor	All relevant worksites	Implemented
		Encourage collection of aluminum cans, PET bottles and paper by providing separate labelled bins to enable these wastes to be segregated from other general refuse generated by the work force.	Contractor	All relevant worksites	Implemented
		Any unused chemicals or those with remaining functional capacity should be recycled.	Contractor	All relevant worksites	Implemented
		Proper storage and site practices to minimize the potential for damage or contamination of construction materials.	Contractor	All relevant worksites	Implemented
		Construction and Demolition Materials			
		Where it is unavoidable to have transient stockpiles of C&D material within the work site pending collection for disposal, the transient stockpiles shall be located away from waterfront or storm drains as far as possible.	Contractor	All relevant worksites	Implemented
		Open stockpiles of construction materials or construction wastes on-site should be covered with tarpaulin or similar fabric.	Contractor	All relevant worksites	Partially Implemented
		Skip hoist for material transport should be totally enclosed by impervious sheeting.	Contractor	All relevant worksites	Implemented

Room 723 & 725, 7/F, Block B, Profit Industrial Building,



EIA Ref	EM&A Ref	Environmental Protection Measures / Mitigation Measures		Location / Timing	Construction Phase Implementation Status
		Every vehicle should be washed to remove any dusty materials from its body and wheels before leaving a construction site.	Contractor	All relevant worksites	Implemented
		The area where vehicle washing takes place and the section of the road between the washing facilities and the exit point should be paved with concrete, bituminous materials or hardcores.	Contractor	All relevant worksites	Implemented
		The load of dusty materials carried by vehicle leaving a construction site should be covered entirely by clean impervious sheeting to ensure dust materials do not leak from the vehicle.	Contractor	All relevant worksites	Implemented
		All dusty materials should be sprayed with water prior to any loading, unloading or transfer operation so as to maintain the dusty materials wet.	Contractor	All relevant worksites	Implemented
		The height from which excavated materials are dropped should be controlled to a minimum practical height to limit fugitive dust generation from unloading.	Contractor	All relevant worksites	Implemented
		When delivering inert C&D material to public fill reception facilities, the material should consist entirely of inert construction waste and of size less than 250mm or other sizes as agreed with the Secretary of the Public Fill Committee. In order to monitor the disposal of the surplus C&D material at the designed public fill reception facility and to control fly tipping, a trip-ticket system as stipulated in the ETWB TCW No. 31/2004 "Trip Ticket System for Disposal of Construction and Demolition Materials" should be included as one of the contractual requirements and implemented by an Environmental Team undertaking the Environmental Monitoring and Audit work. An Independent Environmental Checker should be responsible for auditing the results of the system.	Contractor	All relevant worksites	Implemented
		Chemical Waste			
		After use, chemical wastes (for example, cleaning fluids, solvents, lubrication oil and fuel) should be handled according to the Code of Practice on the Packaging, Labelling and Storage of Chemical Wastes. Spent chemicals should be collected by a licensed collector for disposal at the CWTF or other licensed facility, in accordance with the Waste Disposal (Chemical Waste) (General) Regulation.	Contractor	All relevant worksites	Partially Implemented

Room 723 & 725, 7/F, Block B, Profit Industrial Building,

1-15 Kwai Fung Crescent, Kwai Fong, Hong Kong..



EIA Ref	EM&A Ref	Environmental Protection Measures / Mitigation Measures		Location / Timing	Construction Phase Implementation Status
		General Refuse			
		General refuse should be stored in enclosed bins or compaction units separate from C&D material. A licensed waste collector should be employed by the contractor to remove general refuse from the site, separately from C&D material. Effective collection and storage methods (including enclosed and covered area) of site wastes would be required to prevent waste materials from being blown around by wind, wastewater discharge by flushing or leaching into the marine environment, or creating odour nuisance or pest and vermin problem.	Contractor	All relevant worksites	Partially Implemented
Land Contamination	on Measures				
		For any excavation works conducted at Radar Station			
AEIAR-130/2009 S3.6.57	AEIAR 130/2009 EM&A Manual S4.6	As the risk due to dermal contact with groundwater by site workers is uncertain, it is recommended that personnel protective equipment (PPE) be used by site workers as a mitigation measure.	Contractor	All relevant worksites	Not Applicable
Landscape and Vis	sual Impact		1		1
New Distributor Ro	oads Serving the Pla	anned KTD			
		Construction Phase			
AEIAR-130/2009 S3.8.12	AEIAR 130/2009 EM&A Manual	All existing trees should be carefully protected during construction.	Contractor	All relevant worksites	Not Applicable
	S2.8	Trees unavoidably affected by the works should be transplanted where practical. Detailed transplanting proposal will be submitted to relevant government departments for approval in accordance with ETWBC 2/2004 and 3/2006. Final locations of transplanted trees should be agreed prior to commencement of the work.	Contractor	All relevant worksites	Not Applicable
		Control of night-time lighting.	Contractor	All relevant worksites	Not Applicable

Room 723 & 725, 7/F, Block B, Profit Industrial Building,

1-15 Kwai Fung Crescent, Kwai Fong, Hong Kong..



EIA Ref	EM&A Ref	Environmental Protection Measures / Mitigation Measures		Location / Timing	Construction Phase Implementation Status
		Erection of decorative screen hoarding.	Contractor	All relevant worksites	Implemented
Trunk Road T2					
		Construction Phase			
AEIAR-174/2013 S9.9.1.1	AEIAR-174/2013 EM&A Manual S7.2.1.2	All works shall be carefully designed to minimize impacts on existing landscape resources and visually sensitive receivers. Existing trees within works area shall be retained and protected.	Contractor	All relevant worksites	Not Applicable
	37.2.1.2	Existing trees of good quality and condition that are unavoidably affected by the works should be transplanted.	Contractor	All relevant worksites	Not Applicable
		Large temporary stockpiles of excavated material shall be covered with unobtrusive sheeting to prevent dust and dirt spreading to adjacent landscape areas and vegetation, and to create a neat and tidy visual appearance.	Contractor	All relevant worksites	Partially Implemented
		Construction plant and building material shall be orderly and carefully stored in order to create a neat and tidy visual appearance.	Contractor	All relevant worksites	Implemented
		Erection of decorative screen hoarding should be designed to be compatible with the existing urban context.	Contractor	All relevant worksites	Implemented
		All lighting in construction site shall be carefully controlled to minimize light pollution and night-time glare to nearby residences and GIC user. The contractor shall consider other security measures, which shall minimize the visual impacts.	Contractor	All relevant worksites	Not Applicable
General Condition					
		The Permit Holder shall display conspicuously a copy of this Permit on the Project site(s) at all vehicular site entrances/exits or at a convenient location for public's information at all times. The Permit Holder shall ensure that the most updated information about the Permit, including any amended Permit, is displayed at such locations. If the Permit Holder surrenders a part or the whole of the Permit, the notice he sends to the Director shall also be displayed at the same	Contractor	All relevant worksites	Implemented

Room 723 & 725, 7/F, Block B,

Profit Industrial Building, 1-15 Kwai Fung Crescent, Kwai Fong, Hong Kong.. Tel : (852)-24508238 Fax : (852)-24508032 Email : mcl@fugro.com.hk



EIA Ref	EM&A Ref	Environmental Protection Measures / Mitigation Measures	Who to implement the measure	Location / Timing	Construction Phase Implementation Status
		locations as the original Permit. The suspended, varied or cancelled Permit shall be removed from display at the Project site(s).			

Implementation status: Implemented / Partially Implemented / Not Implemented / Not Applicable

Room 723 & 725, 7/F, Block B,

Profit Industrial Building, 1-15 Kwai Fung Crescent, Kwai Fong, Hong Kong.. : (852)-24508238 : (852)-24508032 Tel Fax Email : mcl@fugro.com.hk



Appendix K

Weather and Meteorological Conditions during Reporting Month

Room 723 & 725, 7/F, Block B, Profit Industrial Building, 1-15 Kwai Fung Crescent, Kwai Fong, Hong Kong.. : (852)-24508238 : (852)-24508032 : mcl@fugro.com.hk Tel Fax Email



	Mean		Air Temperature)	Mean Relative	Total
Date	Pressure (hPa)	Maximum (deg. C)	Mean (deg. C)	Minimum (deg. C)	Humidity (%)	Rainfall (mm)
	-		December 2016		- -	-
01	1022.1	22.4	19.8	17.2	67	0.0
02	1022.6	22.4	20.5	18.4	74	0.0
03	1020.9	22.8	21.3	19.9	77	0.0
04	1018.2	24.9	22.3	21.0	79	Trace
05	1017.7	25.9	23.3	21.8	79	0.0
06	1020.7	22.9	20.8	19.4	54	Trace
07	1019.1	22.2	19.9	18.2	61	Trace
08	1016.5	21.7	19.2	17.1	61	0.0
09	1015.4	21.9	19.4	16.5	65	0.0
10	1016.4	23.1	20.8	18.3	72	0.0
11	1016.6	21.5	20.4	19.5	76	Trace
12	1015.1	23.3	21.1	19.0	77	Trace
13	1014.5	25.7	22.9	20.7	75	Trace
14	1018.2	23.4	21.4	18.8	63	Trace
15	1022.6	20.4	18.0	15.6	62	0.0
16	1025.5	17.1	15.2	13.2	61	0.0
17	1023.2	18.6	16.6	13.7	68	0.0
18	1021.6	21.3	19.2	17.2	76	0.0
19	1018.5	22.5	20.3	18.5	73	0.0
20	1017.3	22.9	21.3	20.0	80	0.0
21	1016.8	22.6	21.9	21.0	90	2.8
22	1016.8	24.8	22.4	19.7	75	0.1
23	1019.0	21.9	20.2	19.1	73	Trace
24	1019.2	19.5	18.1	16.9	76	3.7
25	1018.4	20.3	19.5	18.4	82	Trace
26	1017.0	23.7	21.4	19.5	80	0.0
27	1020.4	21.8	16.6	12.8	61	0.0
28	1023.0	15.7	14.0	11.5	60	0.0
29	1024.1	17.9	15.9	13.9	54	0.0
30	1024.2	18.6	16.6	14.8	60	0.0
31	1022.8	20.7	18.2	15.6	74	0.0

Source: Hong Kong Observatory – Hong Kong Observatory

Room 723 & 725, 7/F, Block B,

Profit Industrial Building, 1-15 Kwai Fung Crescent, Kwai Fong, : (852)-24508238 : (852)-24508032 Fax Hong Kong.. Email : mcl@fugro.com.hk



Appendix L

Cumulative statistics on Environmental Complaints, Notifications of Summons and **Successful Prosecution**

Room 723 & 725, 7/F, Block B,

Profit Industrial Building, 1-15 Kwai Fung Crescent, Kwai Fong, : (852)-24508238 : (852)-24508032 Tel Fax Hong Kong.. Email : mcl@fugro.com.hk



Environmental Complaints Log

Complaint Log No.	Date of Receipt	Received From and Received By	Nature of Complaint	Date Investigated	Outcome	Date of Reply
Nil	-	-	-	-	ı	-

Cumulative Statistics on Complaints

Environmental Parameters	Cumulative No. Brought Forward	No. of Complaints This Month	Cumulative Project- to-Date
Air	0	0	0
Noise	0	0	0
Water	0	0	0
Waste	0	0	0
Total	0	0	0

Cumulative Statistics on Notification of Summons and Successful Prosecutions

Environmental Parameters	Cumulative No. Brought Forward	No. of Notification of Summons and Prosecutions This Month	Cumulative Project- to-Date
Air	0	0	0
Noise	0	0	0
Water	0	0	0
Waste	0	0	0
Total	0	0	0

Room 723 & 725, 7/F, Block B,

Profit Industrial Building, 1-15 Kwai Fung Crescent, Kwai Fong, Hong Kong.. : (852)-24508238 : (852)-24508032 Fax Email : mcl@fugro.com.hk



Appendix M

Summary of Site Audit in the Reporting Month

Room 723 & 725, 7/F, Block B, Profit Industrial Building, 1-15 Kwai Fung Crescent, Kwai Fong, Hong Kong..

Tel : (852)-24508238 Fax : (852)-24508032 Email : mcl@fugro.com.hk



Summary of Site Audit in the Reporting Month

ournmary or Si	te Audit in the Repo	Observations and	
Parameters	Date	Recommendations	Follow-up
Air Quality	14 December 2016	Open stockpile shall be covered with impermeable sheeting to prevent dust emission. (Portion I)	The item was rectified by the Contractor and inspected on 21 December 2016.
All Quality	29 December 2016	Open stockpile shall be covered with impermeable sheeting to prevent dust emission. (Portion I)	The item was rectified by the Contractor and inspected on 5 January 2017.
Noise	1 December 2016	The door of air compressor shall be closed in order to reduce noise impact. (Zone 4)	The item was rectified by the Contractor and inspected on 8 December 2016.
Water Quality		NA	
Chemical and Waste	21 December 2016	Sufficient waste disposal points and regular collection for disposal shall be provided. Larger skip shall be provided. General refuse shall be collected regularly (Zone 2).	The item was rectified by the Contractor and inspected on 29 December 2016.
Management	21 December 2016	Chemical oil shall be stored properly. Drip tray shall be provided (Zone 3).	The item was rectified by the Contractor and inspected on 29 December 2016.
Land Contamination		NA	
Landscape and Visual	14 December 2016	Open stockpiles shall be covered by unobtrusive sheeting to prevent dust and dirt spreading to adjacent landscape areas and vegetation, and to create a neat and tidy visual appearance. (Portion I and Zone 1)	The item was rectified by the Contractor and inspected on 21 December 2016.
Impact	29 December 2016	Open stockpiles shall be covered by unobtrusive sheeting to prevent dust and dirt spreading to adjacent landscape areas and vegetation, and to create a neat and tidy visual appearance. (Portion I)	The item was rectified by the Contractor and inspected on 5 January 2017.
General Condition	8 December 2016	Stagnant water was found in the platform in Zone 1. Stagnant water shall be removed. (Zone 1)	The item was rectified by the Contractor and inspected on 14 December 2016.

Room 723 & 725, 7/F, Block B,

Profit Industrial Building, 1-15 Kwai Fung Crescent, Kwai Fong, Hong Kong.. : (852)-24508238 : (852)-24508032 Fax Email : mcl@fugro.com.hk



Appendix N

Outstanding Issues and Deficiencies

Room 723 & 725, 7/F, Block B, Profit Industrial Building, 1-15 Kwai Fung Crescent, Kwai Fong, Hong Kong.. : (852)-24508238 : (852)-24508032 : mcl@fugro.com.hk Tel Fax Email



Summary of Outstanding Issues and Deficiencies in the Reporting Month

Parameters	Outstanding Issues	Deficiencies
Air Quality	NA	
Noise	NA	
Water Quality	NA	
Chemical and Waste Management	NA	Any items of deficiencies can be referred to Appendix M .
Land Contamination	NA	
Landscape and Visual Impact	NA	
General Condition	NA	
Others	NA	